# THE BLESSED SUNNAH of Rasulullah

آلله عَلَيْهِ وَسَ

#### ~ VOLUME ONE ~

SUNNATS OF ISTINJAA, WUDHU, GHUSL, MISWAAK, ADHAAN, IQAAMAH, MUSJID AND SALAAH According to the shaafi'ee Mazhab

#### CONCISE VERSION

Published by Madrasah Ta'leemuddeen, Isipingo Beach Durban, South Africa

# THE BLESSED SUNNAH OF RASULULLAH



~ Volume One ~

Sunnats of Istinjaa, Wudhu, Ghusl, Miswaak, Adhaan, Iqaamah, Musjid and Salaah according to the Shaafi'ee Mazhab

**CONCISE VERSION** 

PUBLISHED BY

MADRASAH TA'LEEMUDDEEN, ISIPINGO BEACH,

DURBAN, SOUTH AFRICA

#### No Copyright (ə)

Open permission is granted for reprinting this booklet provided it is without any alterations. A humble appeal is directed to the readers to offer suggestions, corrections, etc. to improve the quality of this publication in the future. May Allah تَبَارِكُوَنَعَالَ reward you for this.

The author, editors and typesetters humbly request your duas for them, their parents, families, Mashaayikh and Asaatizah.

Compiled by: Mufti Zakariyya Makada

Published and distributed by:

Madrasah Ta'leemuddeen 4 Third Avenue P.O. Box 26393 Isipingo Beach 4115 South Africa

Tel:	(+27) 31 902 9818
Fax:	(+27) 31 902 5681
E-mail:	info@ihyaauddeen.co.za
Websites:	<u>http://ihyaauddeen.co.za</u>
	http://muftionline.co.za
	http://whatisislam.co.za
	<u>http://al-islaam.co.za</u>
	http://ihyaaussunnah.com
First Edition:	Zul Hijjah 1441 / August 2020

# CONTENTS

INTRODUCTION
CHAPTER ONE
RELIEVING ONESELF AND ISTINJAA 7
Importance of Cleanliness7
Admonishments for Neglecting Cleanliness during Istinjaa
Sunnah Method of Istinjaa12
General Masaail Pertaining to Relieving Oneself
CHAPTER TWO21
WUDHU
Virtues of Wudhu21
Sunnah Method of Making Wudhu25
CHAPTER THREE
GHUSL
Sunnah Method of Making Ghusl35
Faraaidh of Ghusl
Sunnats of Ghusl
Sunnah Occasions of Ghusl42
CHAPTER FOUR
MISWAAK 43
Virtues of Using the Miswaak43
Sunnah Method of Using the Miswaak46



Occasions when the Miswaak should be used48
CHAPTER FIVE
ADHAAN AND IQAAMAH51
Adhaan – Its Inception and Origin51
Virtues of the Muadhin55
The Qualities of a Muadhin62
Sunnah Method of Calling Out the Adhaan63
The Words of the Adhaan66
The Correct Pronunciation of the Words of the Adhaan
The Manner of Calling out the Adhaan of Fajr70
Replying to the Adhaan71
Dua after the Adhaan72
Dua at the Time of the Maghrib Adhaan75
The Words of Iqaamah and the Sunnah Method of Calling out the
Iqaamah76
Replying to the Iqaamah79
CHAPTER SIX
THE MUSJID81
Virtues of the Musjid81
Virtues of the One who Goes to the Musjid to Perform Salaah83
Sunnats of the Musjid86
CHAPTER SEVEN
MEN'S SALAAH97
Correct Time and Manner99
Admonition for those who Neglect Salaah with Jamaat in the Musjid .100
The Practice of Sahaabah حَوَلَيْهَمَةُ regarding Congregational Salaah 101

Before Salaah103
Qiyaam105
Ruku and I'tidaal110
Sajdah
Jalsah
Second Rakaat117
Qa'dah and Salaam118
CHAPTER EIGHT123
WOMEN'S SALAAH 123
Concealment
The Four Mazhabs
The Desire of Sayyiduna Rasulullah سَأَلَسَتُعَيْدِوسَتَلَمَ regarding Women Performing Salaah in the Confines of their Homes
Statement of Sayyiduna Imaam Shaafi'ee رَحَمُأَنَّهُ
Before Salaah131
Qiyaam133
Ruku and I'tidaal137
Sajdah140
jalsah142
Second Rakaat144
Qa'dah and Salaam145



بَا مرَبَّ صَلَ وَسَلِّحْ دَانِمَا أَبَدًا عَلَى حَبْيِبِكَ خَيْرِ الْحُلْقِ كُلِّهِ <

ألله

بسم الله الرحمن الرحيم الحمد لله رب العالمين والصلاة والسلام على أشرف الأنبياء والمرسلين سيدنا ومولانا محمد وآله وصحبه أجمعين وبعد

All praise is due to Allah تَبَارَكَوَتَعَانَ and may the choicest salawaat (salutations) and salaam (peace) descend upon the noblest of Ambiyaa and Rasuls مَتَيَهِمُ السَّلَامُ, our master and leader, Sayyiduna Muhammad مَتَاَنَعُمَا اللهُ مَعْنَا اللهُ مَعْنَا اللهُ مَعْنَا اللهُ مَعْنَا اللهُ مَعْنَا اللهُ مَعْنَا اللهُ مُعْنَا مُعْنَا اللهُ مُعْنَا مُعْنَا مُعْنَا اللهُ مُعْنَا اللهُ مُعْنَا اللهُ مُعْنَا مُعْنَا اللهُ مُعْنَا مُعْنَا مُعْنَا مُعْنَا مُعْنَا اللهُ مُعْنَا مُعْنَا اللهُ مُعْنَا اللهُ مُعْنَا مُعْنَا اللهُ مُعْنَا

It is the belief of every Muslim that those who enjoy the highest rank from the creation of Allah تَبَاكَوْوَتَعَانَ are the Ambiyaa عَلَيْهِمْ السَّلَامُ From the galaxy of Ambiyaa مَعَلَيْهِمُ السَّلَامُ status is Sayyiduna Rasulullah سَرَّاللَّهُ عَلَيْهِوَسَلَّمَ Sayyiduna Rasulullah سَرَّاللَّهُ عَلَيْهِوَسَلَّمَ the final messenger of Allah تَبَارَكُوَتَعَانَ

The esteemed position which Sayyiduna Rasulullah سَلَالَنَّهُ عَلَيْهُ وَسَلَرَ enjoys in the sight of Allah تَبَارَكَوَتَعَانَ can be gauged from the fact that Allah تَبَارَكَوَتَعَانَ has declared in the Quraan Majeed that the



only way to gain His love is to emulate the mubaarak sunnah of His beloved Rasul مَتَأَنِّلَةُ عَلَيْهِ وَسَلَّمَ in all aspects of life.<sup>1</sup>

Likewise, in another verse of the Quraan Majeed, Allah تَبَالاَوَتَعَانَ declares, "They shall never be believers until they make you the judge in all their affairs in which they dispute among themselves, and they find no resistance in their hearts against your decision, but accept your decision with full submission."<sup>2</sup>

In this verse of the Quraan Majeed, Allah تَبَارَكُوَتَعَانَ informs the Ummah that in order for one to be a believer, he has to wholeheartedly accept Sayyiduna Rasulullah سَرَالَسَّتُعَلَيْهُ عَلَيْهُ عَلَيْهُ عَلَيْهُ عَلَيْهُ مَلْكَ and make him the deciding factor in all aspects of life.

When Sayyiduna Rasulullah سَلَاللَّهُ عَلَيْهُوسَلَمْ creation, it is undoubtedly the greatest honour for every ummati of Sayyiduna Rasulullah سَلَاللَّهُ عَلَيْهُوسَلَمْ to be linked to him. Furthermore, Allah تَبَارَكَوَتَعَانَ has made Sayyiduna Rasulullah othe source of hidaayat (guidance) for humanity at large, for it was none other than Sayyiduna Rasulullah سَرَالَنَّهُ عَلَيْهُوسَلَمْ who had shown us the path of guidance and conveyed the entire Deen of Islam to us, through which we can earn success in this world and eternal bliss and salvation in the Hereafter.

<sup>1</sup> سورة آل عمران: ۳۱

2 سورة النساء : ٢٥





When one studies the mubaarak life of Sayyiduna Rasulullah مَتَأَلَّتُعَلَيْهُوَسَلَمَ مَتَأَلَّتُعَلَيْهُوَسَلَمَ sayyiduna Rasulullah مَتَأَلَّتُهُ عَلَيْهُوَسَلَمَ the Sahaabah رَضَوَالِيَّهُ عَنْهُ , but for each and every ummati. The perpetual concern and overwhelming anxiety that Sayyiduna Rasulullah مَتَأَلَّتُعَلَيْهُوَسَلَمَ had for the hidaayat of every ummati is inconceivable.

Generally, a person will honour and show importance to people according to their positions and the favours that he enjoys from them. Hence, one will show utmost respect and honour to his parents on account of their love for him and the favours which he enjoys through them. However, the ultimate favour and bounty that every ummati enjoys is that of Deen, as Deen is the basis of eternal success and salvation, and it is only through Sayyiduna Rasulullah مَرَاتَسَ لله have gained this bounty. Therefore, when Sayyiduna Rasulullah مَرَاتَسَ لله في had the greatest love for us, and he is our greatest benefactor, then the greatest love, obedience and submission ought to be shown to him.

Among the rights that we owe to Sayyiduna Rasulullah سَتَأَلَنَنُ عَلَيْهُ وَسَلَمَ is that we love him the most, believe and accept everything that he has brought to us, and we lead our lives in total obedience and conformity to his mubaarak sunnah.





Through his mubaarak sunnah, Sayyiduna Rasulullah صَلَّاللَهُ عَلَيْهُ وَسَلَمُ taught us how to transform our worldly affairs and activities into acts of ibaadah which will be a means of pleasing Allah تَبَارَكُوَتَعَالَ and a source of mercy to mankind. Every person needs to eat, drink, sleep, conduct business, socialize and fulfil other needs in order to exist in the world. However, through carrying out these mundane activities in accordance to the sunnah, one will gain reward and the proximity of Allah تَبَارَكُوَتَعَانَ مَالَاً مَالَى اللَّهُ عَالَيْهُ مَالَى اللَّهُ عَالَيْهُ مَالَى اللَّهُ مَالَى اللَّهُ عَالَيْهُ مَالَى اللَّهُ عَالَى اللَّهُ مَالَى اللَّهُ عَالَهُ مَالَى اللَّهُ عَالَى اللَّهُ عَالَةُ مَالَى اللَّهُ عَالَهُ مَالًا مَالَى اللَّهُ عَالَهُ مَالَى اللَّهُ عَالَهُ مَالَهُ مَالَى اللَّهُ عَالَةُ مَالَى اللَّهُ عَالَهُ مَالَى اللَّهُ عَالَهُ مَاللَّهُ عَالَهُ مَالَى اللَّهُ عَالَهُ مَالَى اللَّهُ عَالَهُ مَالَى اللَّهُ عَالَهُ مَالَى اللَّهُ عَالَةُ مَاللَهُ عَالَهُ مَالَى اللَّهُ عَالَةُ مَالَى الْعُالَةُ مَالَى الْعُالَةُ مَالَى الْعُالَةُ مَالَى الْعَالَةُ مَالَى الْعَالَةُ مَالَى الْعَالَةُ مَالَى الْعَالَةُ مَالَى الْعَالَةُ مَالْعَالَةُ مَالَةً مَالَةً مَالَةً مَالَةًا عَالَةًا عَالَهُ مَالَةًا مَالَةًا مَالَةُ مَالَةًا عَالَةًا مَالَةُ مَالَةً مَالَةً مَالَةً مَالَةً مَالْعَالَةُ مَالَةً مَالَةً مَالْعَالَةُ مَالَةُ مَالَةً مَالَةً مَالْعَالَةُ مَالْعُالَةُ مَاللَّهُ عَالَيْ مَاللَّهُ مَالَةً مَالَةً مَالَةً مَالَةً مَالَةً مَالْعُالَةً مَالَةًا مَالَةً مَالَةًا مَالَةً مَالَةًا مَالَةً مَالْهُ مَالَةًا مَالَةً مَالَةًا مَالَةًا مَالَةًا مَالَةًا مَالَةًا مَ

In these times of fitnah, where Deen is under constant attack, through holding onto the mubaarak sunnah, one will safeguard one's Deen and receive the reward of one hundred martyrs. Sayyiduna Rasulullah مَرَالَتَهُ عَلَيْهُوسَالَمُ said, "The one who holds onto my sunnah, at the time of fitnah and fasaad, will receive the reward of one hundred martyrs."<sup>3</sup>

Alhamdulillah, with the grace and fadhl of Allah بَبَارَكَوَتَعَانَ, we have prepared this kitaab on the mubaarak sunnah of Sayyiduna Rasulullah سَرَالَتَهُ عَلَيْهُ وَسَالَمُ . The first volume of this kitaab is complete and deals with the chapters of relieving oneself and istinjaa, wudhu, miswaak, ghusl, adhaan, iqaamah, the musjid, and males' and females' salaah.

An effort was also undertaken to gather the relevant Ahaadith from which these sunnats and aadaab were sourced. Together

3 الترغيب والترهيب، الرقم: ٦٥



with sourcing the Ahaadith, the hukm (status and reliability) of the Ahaadith has also been explained for the benefit of the Ulama and for the benefit of proving that all these sunnats and aadaab are worthy of practice. Together with the Ahaadith, a quotation from the kitaabs of Shafi'ee Fiqh has also been provided. In certain places where a Hadith could not be located, the statements of the Fuqahaa have been relied upon.

Two versions have been prepared of this kitaab. The first version is a concise version that only explains the sunnats and aadaab, without the Ahaadith and quotations of the Fuqahaa. This version has been prepared for those who wish to learn the sunnats and aadaab without referring to their proofs.

The second version is a detailed version which also explains the relevant Ahaadith and quotations of the Fuqahaa. This version has been prepared for those who wish to learn the sunnats and aadaab together with viewing their proofs. This is the concise version.

As far as the section on the sunnah method of males' salaah and females' salaah is concerned, we did not present the Ahaadith but sufficed on presenting the quotations of the Fuqahaa under each point. The reason is that including all these Ahaadith would have resulted in this kitaab becoming too lengthy.

During the course of preparing this kitaab, I was assisted by a few of Ulamaa who are my close friends. I am indeed appreciative and

## 5





greatful to them for assisting me. These Ulamaa who had assisted are: Moulana Irfaan Joosab, Moulana Yusuf Mitha, Moulana Abdul Hamid Nana, Moulana Hasan Salejee, Moulana Ebrahim Karodia, Moulana Ebrahim Makada, Moulana Hamza Hassim, Moulana Muhammed Motala and Moulana Waseem Mall. May Allah تَبَارِكُوَتَعَانَ bestow all these Ulamaa with the best of rewards in this world and the next for their valuable contribution and effort.

I am also extremely greatful to Mufti Dameer Naji (Shaafi'ee Ustaadh of Darul Uloom Newcastle) for his invaluable contribution in checking the entire book and correcting the errors. May Allah بتَارِكَوَتَعَانَ accept his efforts and grant him the best of rewards in both worlds.

We make dua to Allah تَبَارَكُوَتَعَانَى to accept this kitaab and make it a means for the sunnah of Sayyiduna Rasulullah صَالَيْنَدُعَلَيْهُ وَسَالَمَ being revived in the Ummah, and a means for us all being blessed with the intercession of Sayyiduna Rasulullah صَالَى اللَّهُ عَلَيْهُ وَسَالَمَ and his mubaarak company in the Hereafter.

#### (Mufti) Zakariyya Makada



# **RELIEVING ONESELF AND ISTINJAA**

### **IMPORTANCE OF CLEANLINESS**

الل الله المرب صل وسلِّم دانِمًا أَبدًا عَلَى حَبْيه كَخَيْر الْحُنْقَ كُلِم عَجَلَ اللُّ

Islam is a religion of complete purity and cleanliness. Islam advocates adopting purity and cleanliness in all departments of human living. Sayyiduna Rasulullah متراًلتَّهُ عَلَيْهُ وَسَلَّرَ said:

الطهور شطر الإيمان "Purity is half of imaan."4

In fact, Islam has adequately guided us and shown us the way to remain pure internally and externally. Just as we are commanded to remain physically pure by adopting physical and oral hygiene, we are also commanded to remain spiritually pure by protecting our hearts and minds from sins e.g. jealousy, pride, greed, etc. Allah تَرَاكَوَوَتَعَالَ mentions in the Quraan Majeed:



4 صحيح مسلم، الرقم: ٢٢٣





Indeed he who has attained inner purity is successful.<sup>5</sup>

If one has to view the various injunctions of Shari'ah e.g. making istinjaa after relieving oneself, making wudhu for performing salaah, cleansing the mouth with the miswaak upon awakening, before performing salaah, when the mouth emits an unpleasant odour, before sleeping, etc., performing ghusl when entering into ihraam or joining the gatherings of Eid or Jumuah, one will realise that Islam is second to none in emphasizing the highest levels of purity and cleanliness in all facets of a person's life.

Sayyiduna Rasulullah صَاَلَتَنَّمَا يَدُوسَاَرَ said, "Four actions are from the sunnats of all the Ambiyaa (adopting hayaa (modesty in all spheres of human living), applying itr, using the miswaak, and making nikaah (getting married)."<sup>6</sup>

When we examine the actions mentioned in the above Hadith, we find that they all relate to acquiring internal and external purity.

On the other hand, there are severe admonishments and punishments recorded in the Ahaadith for neglecting cleanliness. Through remaining negligent in cleansing oneself, one will remain impure, thereby causing one's salaah and other ibaadaat for which cleanliness is a prerequisite to be invalid.

6 سنن الترمذي، الرقم: ١٠٨٠



<sup>&</sup>lt;sup>5</sup> سورة الأعلى: ١٤







Similarly, through neglecting oral and physical hygiene, one will be a cause of inconvenience to others.

\*\*\*







# Admonishments for Neglecting Cleanliness during Istinjaa

First Hadith:

عن أبي هريرة رضي الله عنه قال قال رسول الله صلى الله عليه وسلم أكثر عذاب القبر من البول7

Sayyiduna Abu Hurairah رَحَوَالِيَّنَّهُ reports that Sayyiduna Rasulullah مَرَّالَتُهُ عَلَيْهِوَسَلَرَ said, "Most of the punishment (meted out to most people) in the grave will be on account of urine (i.e. being unmindful regarding urine splashes and impurities. Therefore, their wudhu, salaah and other ibaadaat will not gain acceptance due to remaining impure)."

#### Second Hadith:

عن أنس رضى الله عنه قال قال رسول الله صلى الله عليه وسلم تنزهوا من البول فإن عامة عذاب القبر من البول<sup>8</sup>

Sayyiduna Anas رَحَوَالِيَّهُ عَنَدُوسَرَلَّ said, "Refrain from urine (i.e. being soiled with urine splashes), for indeed most of the punishment (meted out to most people) in the grave will be on account of urine (i.e. being unmindful regarding urine splashes and impurities)."

10

<sup>7</sup> المستدرك على الصحيحين للحاكم، الرقم: ٦٥٣

8 الترغيب والترهيب، الرقم: ٢٥٨

#### **RELIEVING ONESELF AND ISTINJAA**





#### Third Hadith:

عن أبي أمامة رضي الله عنه عن النبي صلى الله عليه وسلم قال اتقوا البول فإنه أول ما يحاسب به العبد في القبر

Sayyiduna Abu Umaamah رَحَوَلَيْتَهُ reports that Sayyiduna Rasulullah مَرَاَلَتَّهُ عَلَيْهُ وَسَدَّرَ said, "Refrain from urine splashes (when relieving yourself), for indeed this will be the first thing the servant will be taken to account for in the grave."

#### Fourth Hadith:

عن ابن عباس رضي الله عنهما قال مر النبي صلى الله عليه وسلم بقبرين فقال إنحما ليعذبان وما يعذبان في كبير أما أحدهما فكان لا يستتر من البول وأما الآخر فكان يمشي بالنميمة<sup>10</sup>

Sayyiduna Ibnu Abbaas (مَحَوَلَيْتُهُ reports that Sayyiduna Rasulullah مَتَأَلَّسُمَا يَدِوسَتَرُ once passed by two graves, and then (in reference to these two graves,) he said, "The inmates of these two graves are being punished, and they are not being punished for something that was major (difficult for them to refrain from). As for one of them, he would not refrain from urine splashes. As for the other, he used to carry tales (thereby causing mischief and corruption among people)."



9 الترغيب والترهيب، الرقم: ٢٦٥ 10 صحيح البخاري، الرقم: ٢١٨







# Sunnah Method of Istinjaa

- 1. Relieve yourself in a secluded place which is protected from the gazes of people.<sup>11</sup>
- 2. Do not relieve yourself in such a place where you will cause inconvenience to others e.g. on a pathway or a place where people sit.<sup>12</sup>
- 3. If you are forced to relieve yourself in an open field or place, then look for a suitable place where you will not be seen and the ground is soft so that the urine does not splash onto you.<sup>13</sup>
- 4. Cover your head and feet before entering the toilet.  $^{14}$
- Before entering the toilet, recite bismillah and the following dua:<sup>15</sup>

ٱللَّهُمَّ إِنَّى أَعُوْذُ بِكَ مِنَ الْخُبُثِ وَالْخَبَائِثْ

O Allah بَيَّارَكَوَتَعَانَ, I seek your protection from the male and female jinn (shayaateen).

المن أبي داود، الرقم: ٢ ، سنن الترمذي، الرقم: ٢٠ ، صحيح مسلم، الرقم: ٣٤٢ ، المجموع شرح المهذب ٢٥/٢ ، روضة الطالبين ١٧٥/١
 ١٧٥/١
 ا٢٩٥/١
 عجيح مسلم، الرقم: ٢٦٩ ، سنن أبي داود، الرقم: ٢٦ ، المجموع شرح المهذب ٢٢/٢ ، روضة الطالبين ١٧٧/١
 المن أبي داود، الرقم: ٣٦ ، سنن أبي داود، الرقم: ٢٦ ، المجموع شرح المهذب ٢٢/٢ ، روضة الطالبين ١٧٧/١
 المن أبي داود، الرقم: ٣٦ ، سنن أبي داود، الرقم: ٢٦ ، المجموع شرح المهذب ٢٢/٢ ، روضة الطالبين ١٧٧/١
 محيح مسلم، الرقم: ٣٦ ، المجموع شرح المهذب ٢٥/٢ ، المجموع شرح المهذب ٢٢/٢ ، ورضة الطالبين ٢٥/٢ ، محيح المعنف لابن أبي شببة، الرقم: ١١٣٢ ، ٢٥٨٩ ، مصنف عبد الرزاق، الرقم: ٧٤٥ ، المجموع شرح المهذب ٢٤/٢ ، مصنف عبد الرزاق، الرقم: ٢٤٨ ، المجموع شرح المهذب ٢٢/٢
 محيح المهذب ٢/٨٢ ، روضة الطالبين ١٧٢/١
 محيح المجاري، الرقم: ٢٤٢ ، المصنف لابن أبي شببة، الرقم: ٥٥ ، المجموع شرح المهذب ٢/٢٢ ، روضة الطالبين ١٧٢/١

#### RELIEVING ONESELF AND ISTINJAA





Through reciting bismillah, one's private parts will be veiled from the shayaateen and one will be saved from the harm of the shayaateen.<sup>16</sup>

One may also recite the following dua:

ٱللَّهُمَّ إِنِّيْ أَعُوْدُ بِكَ مِنَ الرِّجْسِ النَّجِسِ الْخَبِيْثِ الْمُحْبِثِ الشَّيْطَانِ الرَّجِيْم<sup>17</sup>

O Allah تَبَارَكَ وَتَعَالَى, I seek refuge in You from the filthy and impure, the one who is evil and leads people towards evil, the accursed Shaitaan.

- 6. Before entering the toilet, remove any item upon which the name of Allah تَبَارَكَوَتَعَانَ , Sayyiduna Rasulullah مَتَأَلَّشُعَلَيْهُوَسَلَمَ or any aayat of the Quraan Majeed is written e.g. a ring or chain.<sup>18</sup>
- 7. Enter the toilet with your left foot.  $^{19}$
- 8. Do not remove your lower garment while standing. Instead, remove your lower garment after you draw close to the ground so that the least amount of time is spent with the satr exposed.<sup>20</sup>

- 16 سنن الترمذي، الرقم: ٦٠٦
- <sup>17</sup> عمل اليوم والليلة لابن السني، الرقم: ٢٥
- <sup>18</sup> سنن الترمذي، الرقم: ١٧٤٦ ، المجموع شرح المهذب ٦٢/٢ –٦٣ ، روضة الطالبين ١٧٥/١–١٧٢
- <sup>19</sup> التلخيص الحبير ٤١/١ ، إعلاء السنن ٣٢٣/١ ، المجموع شرح المهذب ٢٥/٢ ، روضة الطالبين ١٧٥/١-١٧٧

13

<sup>20</sup> سنن أبي داود، الرقم: ١٤ ، المجموع شرح المهذب ٧٠/٢ ، روضة الطالبين ١٧٧/١



- wards
- 9. When relieving yourself in an open area, do not face towards the qiblah. Similarly, your back should not be towards the qiblah. It is haraam for one to face the qiblah or for one's back to be towards the qiblah while one is relieving oneself in the open.<sup>21</sup>
- 10. If you are relieving yourself in an enclosed area (e.g. in a bathroom), then although it is not haraam to face the qiblah or for your back to be towards the qiblah, it is in keeping with respect that one does not face the qiblah nor allow his back to be towards the qiblah.<sup>22</sup>
- 11. Do not talk while relieving yourself, unless there is a need to speak.  $^{\rm 23}$
- 12. While in the toilet, do not make any Dhikr verbally. If you sneeze, do not say, "alhamdulillah". However, you may recite "alhamdulillah" in your heart. If someone makes salaam to you, do not reply to the salaam.<sup>24</sup>
- 13. Do not eat or drink in the toilet.  $^{\rm 25}$
- 14. Do not look at the sky, the private part or the stool and urine while relieving yourself.<sup>26</sup>



- 15. Do not spend more time in the toilet than is necessary. If the toilet is shared between a few people or is a public toilet, then spending more time than necessary may cause inconvenience to others.<sup>27</sup>
- 16. Relieve yourself in the squatting position. It is makrooh for one to relieve himself while standing.<sup>28</sup>
- 17. Exercise extreme caution in ensuring that urine does not splash onto your body. Negligence in this regard results in severe punishment in the grave.<sup>29</sup>
- 18. When making istinjaa, use clods of sand<sup>30</sup> (or toilet paper) as well as water to clean yourself. Ensure that you fill the jug

26 ,وضة الطالبين ١٧٨/١ 27 سنن أبي داود، الرقم: ٦ ، المجموع شرح المهذب ٧٤/٢ - ٧٧ ، روضة الطالبين ١٧٨/١ <sup>28</sup> سنن الترمذي، الرقم: ١٢ ، المجموع شرح المهذب ٧١/٢ ، روضة الطالبين ١٧٨/١ 29 سنن ابن ماجة، الرقم: ٣٤٨ ، فتح العزيز ٤٦٦/١ –٤٦٧

<sup>30</sup> It is permissible to use pure clay 'lumps' of dry earth, dry mud lumps or stones for istinjaa, provided the body is properly cleaned. The stone should be rough enough in such a manner that all dirt can be removed.

The conditions for using stones are as follows:

- Three stones should be used (or even three sides of one stone in the case where one stone is sufficient to remove impurities). The sunnah is to use an odd number of stones.
- The impurity should not be completely dry (if the impurity becomes dry, using a stone will no longer suffice and one will have to use water).
- $\boldsymbol{\diamond}$  The impurity should not soil the area around the anal passage and exceed it.





with water before relieving yourself, as you may put yourself through difficulty if there is no water.<sup>31</sup>

- 19. Use your left hand to clean yourself. To make istinjaa with the right hand is makrooh. Similarly, do not touch the private part with the right hand.<sup>32</sup>
- 20. Exit the toilet with the right foot and thank Allah بَبَارَكَوَتَعَانَ for allowing the waste to leave your body and for blessing you with good health. The manner of thanking Allah بَبَارَكَوَتَعَانَ is to recite the following dua upon leaving the toilet after relieving yourself:<sup>33</sup>

غُفْرَانَكَ اَلْحُمْدُ لِلَّهِ الَّذِيْ أَذْهَبَ عَنِّي الْأَدٰى وَعَافَانِيْ<sup>34</sup>

O Allah بَيَارَكَوَتَعَانَ, I seek Your forgiveness. All praise is due to Allah تَبَارَكَوَتَعَانَ who has removed from me impurity and filth (that would have been harmful if it remained in my body) and granted me relief and ease.

- There should not be any other najaasah on the private parts to be cleaned, like water which splashed up from the toilet pan, or najaasah which splashes back due to wind or other obstacles.
- The stone, clay, dry mud lumps, etc., to be used must be taahir (pure).
- Water should not splash onto the stone (it will not be valid to use a wet stone).

مغنى المحتاج ١٤٣١-١٤٣

#### **RELIEVING ONESELF AND ISTINJAA**





One may also recite the following duas:

ٱلحُمْدُ لِلَّهِ الَّذِيْ أَذْهَبَ عَنِّيْ مَا يُؤْذِنِيْ وَأَمْسَكَ عَلَيَّ مَا يَنْفَعُنِي<sup>36</sup>

All praise is due to Allah تَبَارَكَوَتَعَانَ who has removed from me that which harms me and kept within me that which benefits me.

ٱلحُمْدُ لِلَّهِ الَّذِيْ أَذَاقَنِيْ لَذَّتَهُ وَأَبْقَى فِيَّ قُوَّتَهُ وَأَذْهَبَ عَنِّي أَذَاهُ<sup>37</sup>

All praise is due to Allah بَبَارَكَوَتَعَانَ who allowed me to enjoy the taste (of the food), and retained within me its nourishment (and energy), and removed from me its harm (i.e. the harm of the food after it was transformed into waste).

- 21. After relieving yourself, wait for the remaining droplets of urine to come out before making wudhu.<sup>38</sup>
- 22. When using the toilet, do not leave it in a dirty condition e.g. by messing around the pan or on the floor, by not flushing, etc. If you are using a toilet that is shared with other people

<sup>35</sup> (و) يقول ندبا (عند) أي عقب (خروجه) أو انصرافه (غفرانك: الحمد لله الذي أذهب عني الأذى وعافاني) للاتباع، رواه النسائي. ويكرر غفرانك ثلاثا (مغني المحتاج ٢/١٦٠)

36 المصنف لابن أبي شيبة، الرقم: ١٢

- <sup>37</sup> عمل اليوم والليلة لابن السني، الرقم: ٢٥ مو
- <sup>38</sup> سنن النسائي، الرقم: ٢٠٦٨ ، المجموع شرح المهذب ٢ /٧٥ ، روضة الطالبين ١٧٧/١



## NO NO NO

then you should be extra particular in this regard so that inconvenience is not caused to them.<sup>39</sup>

- 23. After relieving yourself, clean your hands by rubbing them on sand or through using soap to remove any bad odour.<sup>40</sup>
- 24. If a person is terminally ill or hospitalised and is unable to go to the toilet, it will be permissible for him to pass urine in a bottle. The urine should thereafter be disposed of.<sup>41</sup>



40 سنن أبي داود، الرقم: ٤٥ ، صحيح البخاري، الرقم: ٢٦٩ ، ٢٦٠ ، المجموع شرح المهذب ٩١/٢

<sup>41</sup> سنن أبي داود، الرقم: ٢٤ ، روضة الطالبين ١٧٨/١



<sup>&</sup>lt;sup>39</sup> صحيح مسلم، الرقم: ٢٢٣ ، سنن الترمذي، الرقم: ٢٧٩٩

**RELIEVING ONESELF AND ISTINJAA** 





# GENERAL MASAAIL PERTAINING TO Relieving Oneself

1. **Q:** Is it permissible for one to read literature such as newspapers and magazines, or use his phone to chat, browse the net, etc. while in the toilet?

**A:** The toilet is a place where one relieves oneself, hence it is undesirable for one to use his phone or read any material or literature in the toilet.<sup>42</sup>

2. **Q:** Can one use the urinals available in public toilets to relieve oneself?

**A:** One should not use the urinals to relieve oneself. Instead, one should sit and relieve himself in a secluded area.<sup>43</sup>

3. **Q:** Is it permissible for one to suffice on using toilet paper for istinjaa?

**A:** Tissue paper will not be sufficient in cleaning stool which has soiled the area around the anal passage and exceeded it. One will have to use water to clean oneself.<sup>44</sup>

<sup>42</sup> سنن أبي داود، الرقم: ٦ ، الجموع شرح المهذب ٧٤/٢ – ٧٥ ، روضة الطالبين ١٧٨/١ <sup>43</sup> سنن أبي داود، الرقم: ٢ ، سنن الترمذي، الرقم: ١٢ ، ٢٠ ، صحيح مسلم، الرقم: ٣٤٢ ، المجموع شرح المهذب ٢٥/٢ ، روضة الطالبين ١٧٨ ، ١٧٥/١ <sup>44</sup> مغني المحتاج ١٤٢/١





- . Q: Is it permissible to speak while relieving oneself in the toilet?

**A:** It is makrooh to speak while relieving oneself, except if there is a need to speak.<sup>45</sup>

5. **Q:** Is it better for one to relieve oneself using the Western toilet (high pan) or Eastern toilet (low pan)?

**A:** It is sunnah for one to relieve oneself in a squatting posture, and the squatting posture is possible using the Eastern pan. If one is forced to use the high pan then he should ensure that he saves himself from urine splashes.<sup>46</sup>



<sup>46</sup> سنن الترمذي، الرقم: ١٢ ، سنن ابن ماجة، الرقم: ٣٤٨ ، المجموع شرح المهذب ٢١/٢

<sup>&</sup>lt;sup>45</sup> صحيح مسلم، الرقم: ٣٧٠ ، مجمع الزوائد، الرقم: ١٠٢١ ، المجموع شرح المهذب ٧٣/٢ ، روضة الطالبين ١٧٧/١

# CHAPTER TWO

## VIRTUES OF WUDHU

يَا مرَبَّ صَلَّ وَسَلَّهُ دَائِمًا أَبَدًا عَلَى حَبْيِبِكَ خَيْر الْحُلُق كُلِّهِ مَعْكَمَ

1. Wudhu is a purification from minor sins.

Sayyiduna Uthmaan رَحَوَالِيَّهُ عَنَّهُ reports that Sayyiduna Rasulullah مَرَالَسَّمَايَدِوَسَلَّرَ said, "Whoever performs wudhu, and does it in a perfect manner, his (minor) sins are removed (and washed away) from his body to the extent that they fall off from beneath his nails."<sup>47</sup>

2. Wudhu will cause the limbs of wudhu to be illuminated with a special noor on the Day of Qiyaamah.

Sayyiduna Abu Hurairah رَحَوَاَيَنَهُعَنَهُ reports that Sayyiduna Rasulullah رَحَوَاَيَنَهُعَنّهُ مَا مَتَاَيَّهُ عَلَيْهُوَسَالَمَ مَتَايَّلَهُ عَلَيْهُوَسَالَمَ dua:

ٱلسَّلَامُ عَلَيْكُمْ دَارَ قَوْمٍ مُّؤْمِنِيْنَ وَإِنَّا إِنْ شَاءَ اللهُ بِكُمْ لَاحِقُوْنَ



ألله



#### CHAPTER TWO



"O (inmates of) the resting abode of the believers, may peace descend upon you from the side of Allah تَبَارَكَوَتَعَالَ insha Allah we will soon be joining you."

Sayyiduna Nabi حَالَاتَهُ عَلَيْهُ وَسَالَمَ then said, "I wish I had met our brothers." The Sahaabah رَحَالَاتَهُ عَلَيْهُ وَسَالَمَ enquired, "Are we not your brothers, O Rasulullah مَتَالَاتُهُ عَلَيْهُ وَسَالَمَ Sayyiduna Nabi مَتَالَاتُهُ عَلَيْهُ وَسَالَمَ replied, "You are my companions (i.e. you have a greater position than the rest of the Ummah. You are my brothers and you are also blessed with my companionship). My brothers are those who have not yet come in the world (i.e. they will still be born and appear in

the world after my demise)." The Sahaabah رَحْوَاللَّهُ عَنْدَهُ further enquired, "O Rasulullah مَسَالَلَهُ عَلَيْهِ وَسَلَّمَ how will you recognize those of

your followers who will come after you?" Sayyiduna Nabi صَالَسَتُعَلَيُوسَاتُمَ replied, "If a person owns black horses with white

foreheads and legs and they are mixed with horses that are completely black, will he not recognize his own horses from among them?" The Sahaabah خَتَنْسَيَةُ replied, "He will certainly recognize

them, O Rasulullah صَلَالَةُ عَلَيْهُ وَسَلَمَ replied, "They (my followers) will come on the Day of Qiyaamah with their foreheads and limbs illuminated with special noor on account of them performing wudhu for salaah (and it is through this sign that I will recognize them from others) and I will precede them (in reaching the Hereafter) and I will serve them water at the



#### WUDHU



hawdh of Kawthar (when they will meet me on the Day of Qiyaamah)."<sup>48</sup>

3. Remaining in the state of wudhu is a sign of a true believer.

Sayyiduna Thowbaan مَحَوَّاتَيْهَا reports that Sayyiduna Rasulullah in all matters, even though you will never manage to do so entirely, and remember that the most virtuous of deeds is salaah, and safeguarding the wudhu is a sign of a true believer (i.e. to perform a complete and perfect wudhu and to remain in the state of wudhu at all times is a sign of a true believer).<sup>749</sup>

4. The one who passes away in the state of wudhu is blessed with the rank of a martyr.

Sayyiduna Anas bin Maalik رَحَوَلَيْنَدُ reports that Sayyiduna Rasulullah حَرَّاتَتُهُ عَلَيْهِ وَسَائَرَ remain in the state of wudhu (then do so), as the one who passes away in the state of wudhu is blessed with the rank of a martyr."<sup>50</sup>

5. The one who performs a complete wudhu safeguards himself from Shaitaan, just as those who guard the Islamic frontiers safeguard the Muslims from the enemies of Islam.

48 صحيح مسلم، الرقم: ٢٤٩ 49 سنن ابن ماجة، الرقم: ٢٧٧ 50 مجمع الزوائد، الرقم: ١٤٧٠



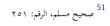
#### CHAPTER TWO



Sayyiduna Abu Hurairah رَحَوَالِيَدُعَةُ reports that Sayyiduna Rasulullah مَرَالَلَهُ عَلَيُهُ وَسَلَرَ once asked the Sahaabah رَحَوَالِيَدُعَةُ will erase your sins and raise your ranks?" The Sahaabah تَحَالَكُونَةُ replied, "Certainly inform us, O Rasul of Allah رَحَوَالِيَدُعَةُ Sayyiduna Rasulullah مَرَالَلَهُ عَلَيْهُ وَسَلَرَ said, "Performing a complete wudhu despite difficulties, taking abundant steps in walking towards the masaajid and awaiting the next salaah after one salaah is performed. These actions resemble the action of those who protect the Islamic frontiers against the enemies of Islam (through these actions, one protects himself from the evils of nafs and Shaitaan, just as those guarding the frontiers protect the Muslims against the enemies of Islam)."<sup>51</sup>



24



#### WUDHU



# SUNNAH METHOD OF MAKING WUDHU

- When making wudhu, face the qiblah and sit on a raised place (e.g. a chair) so that the used water does not splash on oneself. The place where one makes wudhu should be a clean place.<sup>52</sup>
- 2. Make the intention for wudhu at the beginning of the wudhu. Similarly, make the intention of wudhu when commencing the faraaidh of wudhu i.e. washing the face. If you did not have the intention of wudhu at the time of washing the face, but only made the intention of wudhu later on, then you will have to repeat the washing of the face and the limbs that follow.<sup>53</sup>
- 3. Recite the masnoon dua before commencing the wudhu:<sup>54</sup>

بِسْمِ اللهِ الرَّحْمٰنِ الرَّحِيْم

In the name of Allah تَبَارَكَوَتَعَالَى, the most kind, the most merciful.

One may also recite the following dua:

بِسْمِ اللهِ وَالْحَمْدُ لِلهِ

(I commence) in the name of Allah تَبَارَكَوَتَعَانَ and all praise belongs to Allah تَبَارَكَوَتَعَانَ



#### CHAPTER TWO





- 4. Wash both the hands up to the wrists thrice.<sup>55</sup>
- 5. Cleanse the mouth (i.e. the tongue, teeth and palate) with a miswaak. When using the miswaak, brush the teeth in a horizontal manner and the tongue in a vertical manner. In the absence of a miswaak, one should use something that is coarse and will serve the purpose of cleansing the mouth e.g. a toothbrush. Using one's finger will not suffice for the sunnah of miswaak.<sup>56</sup>

**Note:** It is makrooh for one who is fasting to use the miswaak after zawaal. However, it is permissible and is not makrooh for the fasting person to use the miswaak before zawaal.<sup>57</sup>

6. Gargle the mouth and insert water into the nose together thrice.

The method of gargling the mouth and inserting water into the nose together is as follows: First, take a handful of water with your right hand. Then, using some of the water, gargle once. Thereafter, using the remaining water in your hand, rinse your nose. This will be repeated another two times, using a separate handful of water each time.

<sup>&</sup>lt;sup>55</sup> صحيح مسلم، الرقم: ٢٢٦ ، صحيح البخاري، الرقم: ١٦٤ ، المجموع شرح المهذب ١٩٢/١ ، روضة الطالبين ١٦٧/١ –١٦٨ <sup>56</sup> المستدرك على الصحيحين للحاكم، الرقم: ٥١٥ ، مغني المحتاج ١٦٣/١ –١٦٤ ، روضة الطالبين ١٦٧/١ ، أسنى المطالب ٣٧/١ <sup>57</sup> روضة الطالبين ١٦٧/١





#### WUDHU



Ensure that you gargle thoroughly, allowing the water to reach all the parts of the mouth.<sup>58</sup>

- 7. If there is a need to clean the nose, do so with the small finger of the left hand.  $^{\rm 59}$
- 8. When fasting, exercise caution in gargling the mouth and rinsing the nose. Do not exert yourself in doing so, as water may go down the throat or nasal passage, thus causing the fast to break.<sup>60</sup>
- 9. Recite the following dua at any time during the wudhu or after the wudhu:<sup>61</sup>

ٱللَّهُمَّ اغْفِرْ لِيْ ذَنْبِيْ وَوَسِّعْ لِيْ فِيْ دَارِيْ وَبَارِكْ لِيْ فِيْ رِزْقِيْ

O Allah بَبَارَكَوَتَعَانَ, forgive my sins, grant me spaciousness in my home and bless me with barakah in my sustenance.

10. Wash the face thrice. The procedure of washing the face is to take water in both hands and pass it over the face. The face has to be washed from the top of the forehead (the hairline) to beneath the chin and from one ear till the other. Ensure that water reaches all parts of the face, including the corner of the eyes and the skin between the earlobes and sideburns.

58 صحيح البخاري، الرقم: ١٨٦ ، المجموع شرح المهذب ١٩٨/١ ، مغنى المحتاج ١٧١/١ <sup>59</sup> صحيح مسلم، الرقم: ٢٣٧ ، سنن أبي داود، الرقم: ٣٣ ، المجموع شرح المهذب ١٩٨/١ ، مغنى المحتاج ١٧١/١ <sup>60</sup> سنن الترمذي، الرقم: ٧٨٨ ، سنن أبي داود، الرقم: ١٤٢ ، الأم للإمام الشافعي رحمه الله ٣٩/١ 61 الأذكار للإمام النووي، الرقم: ٧٨ ، غنية المتملى صد ٣٢

#### CHAPTER TWO





A small amount of the front portion of the head and a small amount below the chin should also be washed with the face to ensure that the face is washed completely.<sup>62</sup>

- 11. Make khilaal of the beard. Khilaal of the beard should be made by passing wet fingers through the beard from the bottom (from beneath the chin). It is better for one to take new water for the khilaal of the beard. Khilaal is sunnah for the one whose beard is thick due to which the skin beneath the hair is not visible. If the beard is thin and the skin beneath the hair is visible, then in this case, khilaal of the beard will not be made. Instead, when washing the face, it will be necessary to make the water reach the skin of the face.<sup>63</sup>
- 12. Take water in both the palms and wash the right arm including the elbow thrice. Thereafter, take water in both the palms and wash the left arm including the elbow thrice. It is sunnah to commence the washing of the arms from the fingers going up to the elbows. If one washes the arms from the elbows going down towards the fingers, the washing will

63 سنن أبي داود، الرقم: ١٤٥ ، سنن الترمذي، الرقم: ٣١ ، المجموع شرح المهذب ٢٠٥/١ -٢٠٧

<sup>&</sup>lt;sup>62</sup> صحيح مسلم، الرقم: ٢٣٦ ، صحيح البخاري، الرقم: ١٤٠ ، سنن أبي داود، الرقم: ١٣٤ ، المجموع شرح المهذب ٢٠٤/١ ، ٢١٠ ، روضة الطالبين ١٦٣/١ ، مغني المحتاج ١٩٤/١



#### WUDHU



be valid, however this is against the sunnah method of washing the arms.  $^{\rm 64}$ 

- 13. Make khilaal of the fingers. Khilaal will be made through intertwining the fingers of the right hand with the fingers of the left hand.<sup>65</sup>
- 14. Make masah of the entire head thrice. The method of making masah is to take new water for the masah. Then, pass your wet hands over your entire head, commencing from the front and moving towards the back of your head. After reaching the back of your head, bring your hands back to the front.<sup>66</sup>
- 15. Make masah of the ears thrice with new water. When making masah, use the index finger to make masah of the internal portion of the ear and the thumb to make masah of the external portion of the ear (behind the ear). Thereafter, take new water and wet the small finger or index finger. Then, insert the small or index finger into the ear holes to make masah of them. Finally, place the wet palms of both hands on the ears.<sup>67</sup>

- 64 صحيح مسلم، الرقم: ٢٣٦ ، مغني المحتاج ١٥٦/١ ، المجموع شرح المهذب ٢١٧/١
  - <sup>65</sup> سنن الترمذي، الرقم: ٣٨ ، المجموع شرح المهذب ٢٣٧/١ ، مغني المحتاج ١٧٦/١
    - <sup>66</sup> المجموع شرح المهذب ٢٢٠/١ ٢٢٢ ، ٢٤٠ ، روضة الطالبين ١٧٠/١
- <sup>67</sup> سنن أبي داود، الرقم: ١٢٢ ، ١٢٣ ، ١٣٥ ، المجموع شرح المهذب ٢٢٧/١ ٢٢٨ ، مغني المحتاج ١٧٥/١ ، الإقناع للماوردي صـ ٢١

#### CHAPTER TWO



- 16. Wash the feet including the ankles thrice. It is mustahab to commence washing the feet from the toes towards the ankles.<sup>68</sup>
- 17. Make khilaal of the toes using the small finger of the right or left hand. Commence with the small toe of the right foot and end with the small toe of the left foot.<sup>69</sup>
- 18. Upon completing the wudhu, recite the shahaadah. If you are in an open place, look towards the sky when reciting the shahaadah.<sup>70</sup> Similarly, recite the other masnoon duas which are reported in the Hadith.

Below are some of the various masnoon duas which are reported in the Hadith to be recited upon the completion of wudhu:

#### Dua One:

The one who recites the following dua, the eight doors of Jannah are opened for him and he may enter from whichever door he wishes:<sup>71</sup>



WUDHU



أَشْهَدُ أَنْ لَا إِلٰهَ إِلَّا اللَّهُ وَحْدَهُ لَا شَرِيْكَ لَهُ وَأَشْهَدُ أَنَّ مُحَمَّدًا عَبْدُهُ وَرَسُوْلُهُ اللَّهُمَّ اجْعَلْنِيْ مِنَ التَّوَّابِيْنَ وَاجْعَلْنِيْ مِنَ الْمُتَطَهِّرِيْنَ

I testify that there is no deity besides Allah تَبَارَكَوَتَعَانَ who is alone and has no partner, and I testify that Sayyiduna Muhammad نَبَارَكَوَتَعَانَ is His servant and messenger. O Allah سَرَّالَنَّهُ عَلَيْهِوَسَالَمَ me from among those who constantly repent and among those who are extremely pure.

#### Dua Two:

The one who recites the following dua, the reward of the dua will be recorded for him on a scroll which will be kept sealed until the Day of Qiyaamah:<sup>72</sup>

سُبْحَانَكَ اللُّهُمَّ وَجِمْدِكَ أَشْهَدُ أَنْ لَّا إِلٰهَ إِلَّا أَنْتَ أَسْتَغْفِرُكَ وَأَتُوْبُ إِلَيْكَ

Glory and praise be for You O Allah بَبَارَكَوَتَعَانَ. I testify that there is none worthy of worship besides You. I seek Your forgiveness and I repent to You.

19. Make wudhu in sequence. When washing your face and arms, making masah of your head, and washing your feet, it is compulsory (fardh) to do these four limbs in this sequence. If one changes the sequence e.g. he makes masah of the head before washing the arms, the wudhu will not be valid.<sup>73</sup>

31

72 مجمع الزوائد، الرقم: ١٢٣١

73 مغني المحتاج ١٦٦/١ ، روضة الطالبين ١٦٦/١

#### CHAPTER TWO



NO CO

- 20. Wash the right limbs before the left limbs.  $^{\rm 74}$
- 21. Rub each limb thoroughly when washing it to ensure that water reaches each part of the limb.<sup>75</sup>
- 22. All the limbs should be washed, one after the other, without any delay in between.  $^{76}$
- 23. While making wudhu, do not speak unnecessarily.<sup>77</sup>
- 24. Do not waste water while making wudhu.<sup>78</sup>
- 25. If any part of a limb which is fardh to wash in wudhu is left dry, the wudhu will be incomplete.<sup>79</sup>
- 26. If you are making wudhu from a utensil, then after completing the wudhu, if any water remains, it is sunnah for one to drink it. It is permissible to drink this water while standing, as this is established in the Hadith.<sup>80</sup>
- 27. Sprinkle water on the private area i.e inside the clothing. This is in order to remove doubts that may enter the mind later on regarding whether any urine drops had come out



#### WUDHU



after making wudhu. However, if one is certain that urine drops had come out after wudhu, he should wash the soiled area of the clothing and repeat his wudhu.<sup>81</sup>

- 28. It is mustahab for one not to dry his limbs after wudhu. However, if there is a need for one to use a towel to dry the limbs after wudhu, one may do so.<sup>82</sup>
- 29. If you are able to remain in the state of wudhu, you should do so, as remaining in the state of wudhu is a sign of imaan.<sup>83</sup>
- 30. After performing wudhu, it is recommended that one performs two rakaats of Tahiyyatul Wudhu. The one who performs two rakaats of Tahiyyatul Wudhu, his previous minor sins are forgiven.<sup>84</sup>



<sup>82</sup> سنن أبي داود، الرقم: ٢٤٥ ، سنن ابن ماجة، الرقم: ٤٦٨ ، روضة الطالبين ١٧٣/١ ، المجموع شرح المهذب ٢٥٥/١–٢٥٦

- <sup>83</sup> سنن ابن ماجة، الرقم: ۲۷۷ ، المجموع شرح المهذب ۲٦٣/۱
- <sup>84</sup> صحيح مسلم، الرقم: ٢٣٤ ، ٢٤٥٨ ، الترغيب والترهيب، الرقم: ٣٠١ ، المجموع شرح المهذب ٢٦١/١

<sup>&</sup>lt;sup>81</sup> سنن أبي داود، الرقم: ١٦٨ ، مرقاة المفاتيح ٧٧/٢ ، المجموع شرح المهذب ٩١/٢

يَا مَرَبَ صَلَ وَسَلِّهُ دَائِمًا أَبِدًا عَلَى حَبْيِبِكَ خَيْرِ الْحُنْقِ كُلُّهِم بِعَجَلَ

## GHUSL

### SUNNAH METHOD OF MAKING GHUSL

- 1. Face the qiblah while performing ghusl. It is better to wear a cloth covering the satr area while performing ghusl.<sup>85</sup>
- 2. Bath in such a place where no one can see you. It is better to perform ghusl with the satr area covered. However, if one is in an enclosed area (e.g. bathroom) and one performs ghusl without the satr covered, it will be permissible.<sup>86</sup>
- 3. Preferably use a bucket to bath.<sup>87</sup>
- 4. If you are performing ghusl in the shower then ensure that you do not waste water. Do not engage in soaping yourself or

<sup>85</sup> تحفة المحتاج ٢٩٧/١

الله

<sup>86</sup> سنن أبي داود، الرقم: ٤٠١٢ ، المجموع شرح المهذب ١٥٧/٢

87 سنز، الترمذي، الرقم: ٦٢







removing unwanted hair, etc. while the water is running. This is a serious waste of water and is a cause of sin.<sup>88</sup>

- 5. Commence the ghusl by reciting the tasmiyah (بِسْمِ اللَّهِ الرَّحْمَٰنِ الرَّحِيْم) and making the intention that you are performing ghusl to remove hadath akbar (major impurity).<sup>89</sup>
- 6. Wash both hands up to the wrists thrice.<sup>90</sup>
- 7. Wash the private part with the left hand and remove any impurity on it.<sup>91</sup>
- 8. Wash any impurity found on the rest of the body with the left hand.<sup>92</sup>
- 9. Perform the complete wudhu.<sup>93</sup>
- Ensure that water reaches all the joints and folds of the body e.g. inside the navel and ears, the inner portion of the thighs, etc.<sup>94</sup>
- 11. Before pouring water on the head, take water and make khilaal of the roots of the hair and beard.<sup>95</sup>







- 12. Pour water on the head thrice.<sup>96</sup>
- 13. Pour water over the right side of the body thrice, from the top of the body to the bottom, and thereafter pour water over the left side of the body thrice, from the top of the body to the bottom. Through washing in this manner, the sunnah will be fulfilled. It is also correct to wash the right side once, followed by the left side once, repeating this process for a second and third time. By washing in this manner, the sunnah will also be fulfilled. When pouring water on the body, pour water on the front portion of the body before the back portion.<sup>97</sup>
- 14. Ensure that water reaches every part of the body. Each time you pour water, rub the body to ensure that the water reaches the skin. Even if an area equal to a hair's breadth is left dry, the fardh ghusl will not be complete. When washing the body, wash the front before the back.<sup>98</sup>
- 15. Do not waste water during the ghusl. Too much of water should not be used, nor should so little be used, that one is unable to wash thoroughly.<sup>99</sup>

<sup>95</sup> المجموع شرح المهذب ١٤٥/٢ <sup>96</sup> سنن الترمذي، الرقم: ١٠٤ ، المجموع شرح المهذب ١٤٥/٢ 97 روضة الطالبين ٢٠٢/١ ، تحفة المحتاج ٢٩٧/١ <sup>98</sup> سنن أبي داود، الرقم: ٢٤٩ ، تحفة المحتاج ٢٩٦/١ ، روضة الطالبين ٢٠٢/١ 99 سنن ابن ماجة، الرقم: ٢٧٠ ، المجموع شرح المهذب ١٥٢/٢ 37





- 16. Do not engage in talking, singing or any type of conversation while performing ghusl.<sup>100</sup>
- 17. Do not take too long in the bathroom, especially if it is a common bathroom which others also use.<sup>101</sup>
- 18. Do not mess the bathroom with unwanted hair.<sup>102</sup>
- 19. Be considerate when using hot water. Do not use so much that those coming after you are inconvenienced by not having enough hot water.<sup>103</sup>
- 20. After bathing, it is preferable to allow the body to dry on its own without wiping it with a towel. However, if there is a need to use a towel to dry the body, it will be permissible to do so.<sup>104</sup>
- 21. Hasten to cover the body after bathing.<sup>105</sup>
- 22. Do not urinate in the shower.<sup>106</sup>









### FARAAIDH OF GHUSL

There are two fardh acts in ghusl:

- 1. Making the intention of ghusl before commencing with the washing of the body.
- 2. Pouring water over the entire body.<sup>107</sup>









### SUNNATS OF GHUSL

The sunnah acts of ghusl are:

- 1. Reciting the tasmiyah in the beginning.<sup>108</sup>
- 2. Washing the hands upto the wrists.<sup>109</sup>
- 3. Washing the private parts and the parts of the body where impurity is found.<sup>110</sup>
- 4. Performing a complete wudhu.<sup>111</sup>
- 5. Making khilaal of the hair (of the head and beard) before pouring water on the head.<sup>112</sup>
- 6. Pouring water over the head first, then the right side of the body commencing from the top to the bottom, and thereafter the left side of the body commencing from the top to the bottom.<sup>113</sup>
- 7. Keeping the intention of ghusl in your mind until the completion of the ghusl.  $^{114}\,$





- 8. Rubbing the body each time one pours water over the body.  $^{\scriptscriptstyle 115}$
- 9. Washing all the limbs of the body, one after the other, in succession.<sup>116</sup>
- 10. Washing the right limbs before the left limbs.<sup>117</sup>
- 11. Washing the limbs thrice.<sup>118</sup>
- 12. Ensuring that water reaches all joints and folds of the body.<sup>119</sup>
- 13. Reciting the shahaadah after completing the ghusl.<sup>120</sup>



115 روضة الطالبين ٢٠٢/١ ، تحفة المحتاج ٢٩٧/١
 116 نوح القريب الجيب في شرح ألفاظ التقريب صـ ٤٣-٤٤
 117 فتح القريب الجيب في شرح ألفاظ التقريب صـ ٤٣-٤٤
 118 فتح القريب الجيب في شرح ألفاظ التقريب صـ ٤٢-٤٤
 118 الحاوي الماوردي ٣٩١/١
 120









### SUNNAH OCCASIONS OF GHUSL

There are numerous occasions when it is sunnah for one to perform ghusl. Some of these occasions are:

- 1. The Day of Jumuah.<sup>121</sup>
- 2. The two days of Eid i.e. Eidul Fitr and Eidul Adha.<sup>122</sup>
- 3. The Day of Arafah.<sup>123</sup>
- 4. For entering into ihraam.<sup>124</sup>
- 5. For entering Makkah Mukarramah.<sup>125</sup>

**Note:** Apart from these sunnah occasions of ghusl, there are certain mustahab occasions of ghusl which are mentioned by the Fuqahaa. Among these occasions are:

- a) After cupping.<sup>126</sup>
- b) After giving ghusl to the mayyit.<sup>127</sup>
- c) When intending to attend a gathering.<sup>128</sup>



# CHAPTER FOUR

## MISWAAK

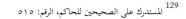
### VIRTUES OF USING THE MISWAAK

الللى المارب صل وسلِم دائما أبدا على حبيبك خير الحنق كلم عليهم مع

1. Using the miswaak increases the reward of the salaah seventy times.

Sayyidatuna Aaishah رَحَوَلَيْتَهُعَنَى reports that Sayyiduna Rasulullah مَتَأَلَّسَتُعَلَيْهُ وَسَلَّمَ said, "The salaah performed after making miswaak is seventy times more virtuous than the salaah performed without making miswaak."<sup>129</sup>

 Miswaak purifies the mouth and earns the pleasure of Allah تَبَارَكَوَتَعَالَى





#### CHAPTER FOUR



Sayyidatuna Aaishah رَحَوَلَيْنَكَعَنَهَا reports that Sayyiduna Rasulullah صَلَّالَنَّهُ عَلَيْهِ وَسَلَّرَ مَكَالَنَّهُ عَلَيْهِ وَسَلَّرَ said, "Miswaak is a means of purifying the mouth, and a means of earning the pleasure of Allah تَبَارَكَ وَتَعَالَى ."<sup>130</sup>

 Using the miswaak is from the sunnats of all the Ambiyaa عَلَيْهِوٱلسَّلَامُ

Sayyiduna Abu Ayyoob Ansaari رَحَوَالِيَّةِ reports that Sayyiduna Rasulullah حَرَّالَتَدْعَلَيْهُوَسَلَّ all the Ambiyaa مَرَّالَتَكُمْ ; adopting hayaa (modesty in all spheres of human living), applying itr, using the miswaak, and making nikaah (getting married)."<sup>131</sup>

Apart from pleasing Allah تَبَارَكَوَتَعَانَ, using the miswaak also causes the malaa'ikah (angels) to be happy and also contains numerous health benefits.

Sayyiduna Abdullah bin Abbaas رَحَوَلِيَنْهَ reports that Sayyiduna Rasulullah حَرَّالَتَدْعَلَيْدُوَسَلَّر mouth, is a means of pleasing Allah بَبَارَكَوَتَعَانَ , a cause of pleasure to the malaa'ikah (angels), increases good deeds, it is from the sunnah


practices, sharpens the eyesight, helps in removing scurvy (a disease affecting the gums), strengthens the gums, removes phlegm and gives the mouth a good smell." In some narrations, it has also

- <sup>130</sup> صحيح البخاري تعليقا ٢٥٩/١
  - 131 سنن الترمذي، الرقم: ١٠٨٠

MISWAAK

# been mentioned that using the miswaak helps the stomach and improves digestion." $^{^{\rm 132}}$







#### CHAPTER FOUR





### Sunnah Method of Using the Miswaak

- 1. The method of holding the miswaak is for one to place his thumb and small finger under the miswaak with his remaining fingers on the upper-side of the miswaak.<sup>133</sup>
- 2. Hold the miswaak with the right hand and commence cleansing the teeth from the right.  $^{\rm 134}$
- 3. Make miswaak of the teeth horizontally and of the tongue vertically. Similarly, miswaak should be made of the palate lightly.<sup>135</sup>
- 4. After using the miswaak, wash it and keep it upright.<sup>136</sup>
- 5. In the absence of a miswaak, the finger will not substitute the miswaak. One may use an item that is rough and will cleanse the mouth e.g. a toothbrush.<sup>137</sup>
- 6. The miswaak should not exceed a hand-span in length.  $^{138}$





#### MISWAAK



7. Any stick that is useful for cleansing the mouth and is not harmful or poisonous can be used as a miswaak. The best miswaak is from the peelu tree *(salvadora persica)* and then the olive tree.<sup>139</sup>



<sup>139</sup> مجمع الزوائد، الرقم: ٢٥٧٦ ، إعلاء السنن ٧٥/١ ، التلخيص الحبير ٩٥/١ ، مغني المحتاج ١٦٤/١ ، روضة الطالبين ١٦٧/١









### OCCASIONS WHEN THE MISWAAK SHOULD BE USED

1. Upon awakening.<sup>140</sup>

It should be borne in mind that the use of the miswaak upon awakening is a separate sunnah and using the miswaak at the time of wudhu is a separate sunnah. Hence, even if one does not intend making wudhu to perform salaah upon awakening from one's sleep (or a woman is in menses), one should still use the miswaak upon awakening.<sup>141</sup>

- 2. When entering the home.<sup>142</sup>
- 3. Before reciting the Quraan Majeed.<sup>143</sup>
- 4. At the time of wudhu.<sup>144</sup>
- 5. When the teeth become discoloured or a bad odour emanates from the mouth.<sup>145</sup>
- 6. Before and after eating.<sup>146</sup>



#### MISWAAK

- 7. When one perceives the pangs of death (sakaraatul maut).<sup>147</sup>
- 8. At the time of salaah. $^{148}$
- 9. Before joining a gathering e.g. Jumuah, Eid or any other gathering.<sup>149</sup>
- 10. When making tayammum due to illness, or water not being available or being insufficient, one should cleanse one's mouth with miswaak and perform salaah.<sup>150</sup>



- 147 صحيح البخاري، الرقم: ٨٩٠ ، مغني المحتاج ١٦٦/١
  - 148 مغنى المحتاج ١٦٦/١
  - <sup>149</sup> حواشي الشرواني على تحفة المحتاج ٢٣٣/١
    - 150 مغني المحتاج ١٦٦/١



## ADHAAN AND IQAAMAH

### Adhaan - Its Inception and Origin

اللل الما مَا مَرَبَ صَلَ وَسَلِّم دَانِما أَبَدًا عَلَى حَبْيَبِكَ خَيْر الْحَنْقَ كُلْهِ مَ عَلَيْ

When Sayyiduna Rasulullah مَتَأَلَّكُ وَسَنَّرَ made hijrah (migrated) to Madinah Munawwarah, he constructed the musjid. After constructing the musjid, he consulted the Sahaabah رَضَاَلِتُهُ عَنْهُ الله method to be adopted to call people for salaah. It was the burning desire within the heart of Sayyiduna Rasulullah مَتَأَلَّكُ فَعَا لَهُ وَسَنَّرَ that all the Sahaabah مَتَأَلَّكُ مَعَانَهُ عَلَيْهُ وَسَنَّرَ that all the Sahaabah مَتَأَلَّكُ مَعَانَهُ مَا يَعَانَهُ مَا يَعَانَهُ مَا يَعَانَهُ مَا يَعَا their salaah together in the musjid. Sayyiduna Rasulullah رَحَوَالِيَّهُ عَلَيْهُ وَسَنَاً مُعَانَهُ مَا يُعَانَهُ مَا يُعَانَهُ مَا يُعَانَهُ مَا يُعَانُونَ مُعَانَهُ مَا يُعَانُهُ مَا يُعَانُونُ bur and their salaah together in the musjid sayiduna Rasulullah رَحَوَالِيَهُ عَنْهُ مَا الله عَانَهُ مَا مُعَانَاً مُعَانَهُ مَا مُعَانَهُ مَا يُعَانُونُ مُعَانَهُ مَا يُعَانُونُ مُعَانَهُ مَا يُعَانُونُ مُعَانَعُونُ وَعَانَهُ مَا يُعَانُونُ bur a so neither pleased with the Sahaabah مَتَا يَعَانُهُ عَانَهُ مَا يُعَانُهُ مَا يُعَانُونُ and their salaah in the musjid at different times nor in their homes.

The Sahaabah تَعَوَّلُنَّعَامُ presented various suggestions in regard to how people could be called for salaah. Some of the suggestions of the Sahaabah تَعَوَّلُنَّعَامُ were that a fire be lit or a flag be hoisted. On seeing the fluttering flag or the flames and smoke of the fire,





people would understand that it is the time of salaah and thereby inform others to come to the musjid for salaah.

Other suggestions were that a horn be sounded or that the naaqoos (two sticks) be struck upon each other to alert people that it is the time for salaah.

Sayyiduna Rasulullah عَرَّاللَّهُ عَلَيْهُ وَسَرَّرُ was not pleased with these suggestions. Sayyiduna Rasulullah عَرَّاللَّهُ عَلَيْهُ وَسَرَرُ Ummah to emulate the Christians, Jews and kuffaar in aspects of their Deen or their worldly life. If the Muslims were to adopt these methods, it would result in them resembling the disbelievers in their Deen, and furthermore, it would lead to confusion coming about in the salaah times as the disbelievers were calling people to their places of worship at other times through these same methods.

No conclusion was reached in that gathering and the matter was thus left undecided.

Prior to the Sahaabah رَضَالِيَّهُ dispersing from the gathering of Sayyiduna Rasulullah سَرَّالَنَّهُ عَلَيْهُ وَسَرَّلَ Sayyiduna Umar مَسَرَّالَنَّهُ عَلَيْهُ وَسَرَّلَ presented a suggestion before Sayyiduna Rasulullah سَرَّالَنَّهُ عَلَيْهُ وَسَرَلَمَ that, as no method has yet been decided, then for the time being, perhaps a person could be appointed to go around calling people for salaah whenever the time of salaah enters.

Sayyiduna Rasulullah صَلَّالَنَّهُ عَلَيْهُوسَلَّمَ accepted the suggestion of Sayyiduna Umar رَضَوَلَيْتُهُ عَنْهُ مَعَالَ مَعْنَا مُعَامَلُ مَعْنَا مُعَانَ مُعَانَيْهُ عَنْهُ and appointed Sayyiduna Bilaal رَضَوَلَيْتُهُ عَنْهُ

#### ADHAAN AND IQAAMAH

carry out this task. Hence, at the time of salaah, Sayyiduna Bilaal رَحَوَلَيْتُعَنَّهُ would go around informing the people that the jamaat (congregational salaah) in the musjid was about to commence.

The heart of each Sahaabi رَضَوَلَيْتُعَنْهُ was filled with the concern of Sayyiduna Rasulullah سَتَأَلَنَتُهُ عَلَيْهُ وَسَتَأَمَّرُ in regard to how the people should be called to perform salaah together in the musjid.

Nevertheless, it was not long thereafter that, one night, after Sayyiduna Abdullah bin Zaid نَعَوَالَهُ went to sleep; he was shown a dream by Allah تَالَكُوْتَعَالَ. In the dream, he saw an angel, in the form of a human being, who was dressed in two garments of green and was carrying a naaqoos. He asked the angel, "O servant of Allah! Are you selling the naaqoos?" The angel replied by asking him, "What do you wish to do with it?" Sayyiduna Abdullah bin Zaid مَعَالَيْهُ مُعَالًا مُعالًا مُعَالًا مُعَالًا مُعالًا مُعالًا مُعالًا مُعالًا مُعالًا مُعالًا مُعال

When he awoke the following morning, he went to Sayyiduna Rasulullah سَتَأْتَنَدُّعَلَيْهُوَسَنَّرَ and related the entire dream. On hearing the dream, Sayyiduna Rasulullah سَتَأْتَنَدُّعَلَيْهُوَسَنَّرَ "Certainly it is a true dream. Stand beside Bilaal رَضَوَلَيْتُهُ عَنْهُ الله and inform him of the words (of the adhaan) that you were taught in the dream so that he may call out the adhaan with these words.





Allow Bilaal نَعَوْلَيْنَكَعَنَهُ to call out the adhaan as his voice is louder than your voice. Thus, his voice will reach further."

When Sayyiduna Umar تَخَالَيْهُ عَانَهُ heard the adhaan of Sayyiduna Bilaal رَضَوَلَيْهُ عَانُهُ مَعَانَهُ مَعانَهُ مَعانَهُ معالما والمعالما والمعالمات والمعالماتي والمعالماتي والمعالمات والم المالي المالي المعالمات والمعالمات و

It has been narrated that more than ten Sahaabah رَحَوَالِيَنَهُ had been shown dreams wherein they were taught the words of the adhaan. Among them were Sayyiduna Abu Bakr رَحَوَالِيَهُ عَنْهُ and Sayyiduna Umar رَحَوَالِيَهُ عَنْهُ.<sup>151</sup>



<sup>151</sup> مرقاة المفاتيح ٣٣١/٢ ، الدر المنضود ٨٦/٢ ، درس ترمذي ٤٥١/١ ، السعاية ٤/٢



#### ADHAAN AND IQAAMAH

### VIRTUES OF THE MUADHIN

Adhaan is among the salient features of the Deen of Islam. Islam has afforded great honour to all those who call out the adhaan, inviting people towards salaah. On the Day of Qiyaamah, people will admire those who used to call out the adhaan in the world on account of their esteemed position and lofty status in the Hereafter. Numerous Ahaadith highlight the great virtues and immense rewards in store for those who call out the adhaan.

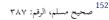
 The muadhin will enjoy an esteemed position on the Day of Qiyaamah.

Sayyiduna Mu'aawiyah رَحَوَالِيَّهُ reports, "I heard Rasulullah صَرَّالَلَهُ عَلَيْهُوسَلَّرَ say, 'Verily the muadhins will have the 'longest necks' on the Day of Qiyaamah.""<sup>152</sup>

In this Hadith, the literal meaning of having the 'longest necks' is not intended. Rather, the meaning of having the 'longest necks' is that they will occupy distinct positions of honour.

 The muadhins will be on mountains of musk on the Day of Qiyaamah.

Sayyiduna Abdullah bin Umar حَطَلِيَنَهُمَا reports that Sayyiduna Rasulullah سَرَّالَتَهُ عَلَيْهِوَسَلَمَ said, "Three groups of people will be on mountains of musk (on the Day of Qiyaamah), and the former and







latter people will envy their position. The first is the person who used to call out the adhaan every day for the five daily salaah. The second is the person who led the people in salaah while they were pleased with him (i.e. he fulfilled the obligation of salaah in its proper manner). The third is the slave who fulfilled the rights of Allah جَازِكَوَتَعَالَ

3. There are great rewards in store in the Hereafter for those who call out the adhaan.

Sayyiduna Abu Hurairah رَحَوَالِيَّهُ reports that Sayyiduna Rasulullah مَرَالَتُهُ عَلَيْهُوسَرَّرَ said, "If the people only know the great reward for calling out the adhaan and performing salaah in the first saff, and thereafter they could find no alternative to decide who would be granted that honour besides drawing lots, they would definitely draw lots to decide."<sup>154</sup>

4. Every creation (whether jinn, human or any other creation) that hears the voice of the muadhin calling out the adhaan will testify on his behalf on the Day of Qiyaamah.

It is reported regarding Sayyiduna Abdullah bin Abdir Rahmaan bin Abi Sa'sa'ah رَحْمَدُالَنَّهُ that on one occasion, Sayyiduna Abu Sa'eed Khudri رَحْوَلَيْهُمَا said to him, "I see that you like to remain with your livestock (grazing them) in the open fields. When you are among

- <sup>153</sup> سنن الترمذي، الرقم: ٢٥٦٦
- 154 صحيح البخاري، الرقم: ٦١٥

56



#### ADHAAN AND IQAAMAH

your livestock or in the open fields, (and the time of salaah enters) and you wish to call out the adhaan, then you should raise your voice and call out the adhaan, for certainly the jinn, humans or any other creation that hears the voice of the muadhin as far as it reaches will testify on his behalf on the Day of Qiyaamah." Sayyiduna Abu Sa'eed (مَحَوَلَيْنَهُ عَلَنَهُ مِعَانَهُ مَعَانَهُ مُعَانَهُ مَعَانَهُ مُعَانَهُ مُعَانَهُ مُعَانَهُ مَعَانَهُ مُعَانَهُ مُعَانَهُ مَعَانَهُ مَعَانَهُ مُعَانَهُ مُعَانَهُ مَعَانَهُ مُعَانَهُ مُ

5. Forgiveness has been declared for the muadhin. Similarly, glad tidings have been given regarding the muadhin that he is blessed with the reward of all those who performed salaah due to responding to his call.

Sayyiduna Baraa bin Aazib تَعَالَيُهُ reports that Sayyiduna Rasulullah تَبَارَكُوَتَعَانَى said, "Certainly Allah تَبَارَكُوَتَعَانَى showers His special mercy upon those (who perform salaah) in the first saff and the malaa'ikah (angels) make special dua for them. The muadhin will receive forgiveness from Allah تَبَارَكُوَتَعَانَى for the distance his voice covers (if he had so many sins that they cover the distance from the

place he calls out the adhaan till the furthest point his voice reaches, all those sins will be forgiven, or for the duration of time it

takes his voice to reach the furthest point, he will receive the forgiveness of Allah تَبَارَكُوَتَعَالَ for that same duration of time in his

life in which he committed sins), and every creation, whether possessing life or not, will bear testimony on his behalf (on the Day of Qiyaamah), and he will receive the reward of all those people





who performed salaah with him ( i.e. all those people who performed salaah on account of his call)."<sup>156</sup>

 The muadhin has been described in the Hadith as being from the best servants of Allah تَبَارَكَوَتَعَالَ.

Sayyiduna Ibnu Abi Awfaa تَعَايَدُوَسَدَّرُ reports that Sayyiduna Rasulullah حَرَّالَنَّدُّعَايَدُوَسَدَّرُ said, "Certainly the best servants of Allah تَارَكُوَتَعَالَ are those who observe (the rising and setting of) the sun, the moon, the stars and the (length of the) shadows for the remembrance of Allah تَرَاكُوَتَعَالَ (i.e. they fulfil their ibaadaat in its proper time according to the command of Allah تَرَاكُووَتَعَالَ keeping track of time through observing the sun, moon, stars and the length of the shadows, as explained in the Ahaadith. The muadhin is included in this glad tiding on account of him keeping track of time so that he can call out the adhaan of each salaah at its proper time)."<sup>157</sup>

7. Freedom from the fire of Jahannum is promised for the one who calls out the adhaan for seven years.

Sayyiduna Ibnu Abbaas رَضَوَلَيْنُعَنْهُ reports that Sayyiduna Rasulullah رَضَوَلَيْنُعَنْهُ said, "The one who calls out the adhaan for seven years

156 سنن النسائي، الرقم: ٦٤٥

157 المستدرك على الصحيحين للحاكم، الرقم: ١٦٣





#### ADHAAN AND IQAAMAH



with sincerity and the hope of attaining reward receives the guarantee of freedom from the fire of Jahannum."<sup>158</sup>

 Sayyiduna Rasulullah حَالَاتَمْ عَلَيْهُ وَسَالَمَ made dua for the forgiveness of those who call out the adhaan.

Sayyiduna Abu Hurairah رَحَوَالِيَّهُ reports that Sayyiduna Rasulullah said, "The imaam is responsible (for the salaah of the entire congregation) and the muadhin is one who is entrusted with a trust (i.e. he has been entrusted with the duty of calling out the adhaan on its prescribed time). O Allah تَبَارَكُوَتَعَالَى , guide the imaams (towards fulfilling their obligation of leading the salaah correctly) and forgive the muadhins (for their shortcomings)."<sup>159</sup>

9. It was the desire of the Sahaabah بَعَوْلَيْنَهُمَا to call out the adhaan and they desired that their children also call out the adhaan.

Below are some of the Ahaadith which illustrate the eagerness of the Sahaabah رَضَوَلَيْنَهُ عَنْقُمُ to call out the adhaan:

It is reported that Sayyiduna Ali صَحَالِيَّهُ said, "I feel remorseful over the fact that I did not request Rasulullah صَحَالَتَهُ عَلَيْهُوَسَرَرَ to appoint my two sons, Hasan and Husain (مَحْوَلَيْتُهُ عَنْهُ), as muadhins to call out the adhaan."<sup>160</sup>

> <sup>158</sup> سنن الترمذي، الرقم: ۲۰۲ <sup>159</sup> سنن أبي داود، الرقم: ۱۷ <sup>160</sup> مجمع الزوائد، الرقم: ۱۸۳٦





Qais bin Abi Haazim مع تحكيك (Once, we had come (to Madinah Munawwarah) to meet Umar (During our conversation, he asked us, 'Who calls out the adhaan in the place where you live?' We answered, 'We have appointed our slaves to call out the adhaan.' Umar (ويتكيك , gesturing with his hands (in surprise, repeated our words) saying, 'We have appointed our slaves to call out the adhaan.' He then remarked, 'Certainly this is a major shortcoming on your side (that you have appointed such people to call out the adhaan who are not knowledgeable in Deen). (Adhaan is such a great ibaadah and its reward is so abundant that) had I been able to call out the adhaan together with managing the affairs of khilaafah, I would have certainly accepted the position of a muadhin and called out the adhaan.''<sup>161</sup>

It is reported regarding Sayyiduna Umar تعكين that he had said, "Had I been able to call out the adhaan (together with managing the affairs of khilaafah), certainly my happiness would have been completed. (The reward of calling out the adhaan is so great that if I had the honour of being a muadhin and) if I had not performed any nafl salaah during the night (tahajjud) nor kept any nafl fast during the day, it would have not grieved me. I heard Rasulullah مَتَالَنَّهُ عَلَيْهُ وَمَعَالَ , forgive the sins of the muadhins!'

Rasulullah مَتَأَنَّتُهُ عَلَيْهِ وَسَلَمَ made this dua three times. In surprise, I





#### ADHAAN AND IQAAMAH

said, 'O Rasulullah احتَاَلَنَّهُ عَلَيْهُوسَنَّرَ (You have elevated the position of the muadhin to such an extent that) you have now left us in the condition that we will be prepared to fight amongst ourselves with our swords in order to call out the adhaan.' Nabi حَرَّالَنَّهُ عَلَيْهُ عَلَيْهُ عَلَيْهُ عَلَيْهُ عَلَيْهُ وَسَنَّرً

the adhaan will no longer be in the hearts of people, to such an extent that people will rely on the weak among them to call out the adhaan. Those people (the muadhins) are such that Allah تَبَارَكَوَتَعَانَ has made the fire of Jahannum haraam on their flesh, the flesh of the muadhins."<sup>162</sup>









### THE QUALITIES OF A MUADHIN

- 1. The muadhin should be a male. $^{163}$
- 2. He should be sane.<sup>164</sup>
- 3. He should be of the age of understanding. The adhaan of a small child who has not reached the age of understanding is not valid.<sup>165</sup>
- 4. He should be able to pronounce the words of adhaan correctly.
- 5. He should have knowledge of the salaah times.<sup>166</sup>
- 6. He should be a pious and upright Muslim.<sup>167</sup>

**Note:** The first three qualities mentioned are conditions for the validity of the adhaan. Hence, if they are not found, the adhaan will not be valid.



#### ADHAAN AND IQAAMAH





### Sunnah Method of Calling Out the Adhaan

- 1. Ensure that your intention for calling out the adhaan is solely to please Allah نَبَارَكَوَتَعَالَ.  $^{168}$
- 2. Call out the adhaan on time with punctuality.<sup>169</sup>
- 3. Call out the adhaan outside the musjid, preferably from an elevated place so that the voice will travel further.<sup>170</sup>
- 4. Call out the adhaan in a loud voice. $^{171}$
- 5. Call out the adhaan in the state of wudhu.  $^{\scriptscriptstyle 172}$
- 6. Face the qiblah when calling out the adhaan. $^{173}$
- 7. Call out the adhaan while standing.<sup>174</sup>
- 8. Call out the adhaan slowly and pause after calling out each phrase of the adhaan.<sup>175</sup>

168 سنان الترمذي، الرقم: ٢٠٦ 169 السنن الكبرى للبيهقي، الرقم: ١٩٩٩ ، مسند الشافعي، الرقم: ١٧٣ 170 سنن أبي داود، الرقم: ٥١٩ ، المجموع شرح المهذب ٧٩/٣ ، ٥٥ ، روضة الطالبين ٣١٣/١ 171 سنن أبي داود، الرقم: ٤٩٩ ، صحيح البخاري، الرقم: ٦٠٩ ، المجموع شرح المهذب ٨٤/٣ 172 سنن الترمذي، الرقم: ٢٠٠ ، روضة الطالبين ٣١٣/١ 173 سنن أبي داود، الرقم: ٥٠٧ ، المصنف لابن أبي شيبة، الرقم: ٢٢٤٣ ، روضة الطالبين ٣١٠/١ 174 التلخيص الحبير، الرقم: ٣٠١ ، روضة الطالبين ٣١٠/١ 175 سنج، الترمذي، الرقم: ١٩٥ ، روضة الطالبين ٣١٠/١ ، المجموع شرح المهذب ٨٢/٣



- 9. Insert the index fingers into the ears when calling out the adhaan.  $^{\rm 176}$
- 10. Turn the face to the right and then say حَيَّ عَلَى الصَّلَاة (hayya alas salaah) twice. Thereafter, turn the face to the left and say حَيَّ الْفَلَاح (hayya alal falaah) twice. Do not turn your chest when saying حَيَّ عَلَى الْفَلَاح (hayya alas salaah) and حَيَّ عَلَى الْفَلَاح (hayya alal falaah).<sup>177</sup>
- 11. Do not speak while calling out the adhaan.<sup>178</sup>
- 12. Do not distort the words of the adhaan, nor call out the adhaan with such a tune that the words of the adhaan become distorted.<sup>179</sup>
- 13. The dua that is made after the adhaan and between the adhaan and iqaamah is accepted.  $^{\rm 180}$
- 14. Leave a sufficient amount of time between the adhaan and iqaamah so that people will be able to fulfil their needs and prepare for salaah. However, Maghrib Salaah should be performed immediately after the adhaan.<sup>181</sup>

- 15. If you are in a place out of the town where there is no person present to perform salaah with you, then even though you will perform salaah alone, you should still call out the adhaan and iqaamah. If you call out the adhaan and iqaamah and thereafter perform salaah, the malaa'ikah (angels) will perform salaah with you.<sup>182</sup>
- 16. If many qadha salaahs are being performed together, adhaan will only be called out for the first missed salaah. However, a separate iqaamah should be called out for each salaah.<sup>183</sup>



183 سنن الترمذي، الرقم: ١٧٩ ، المجموع شرح المهذب ٦٤/٣ –٦٥



<sup>182</sup> سنن النسائي، الرقم: ٦٦٦ ، الترغيب والترهيب، الرقم: ٣٨٧ ، المجموع شرح المهذب ٦٣/٣ ، ٥٠



#### CHAPTER FIVE



### THE WORDS OF THE ADHAAN

There are seven phrases in the adhaan. The seven phrases are mentioned below in sequence:  $^{\rm 184}$ 

1. First call out:

اَللهُ أَكْبَرَ اللهُ أَكْبَرُ

Allah تَبَارَكَوَتَعَانَ is the greatest, Allah تَبَارَكَوَتَعَانَ is the greatest.

اَللَّهُ أَكْبَرُ اللَّهُ أَكْبَرُ

Allah تَبَارَكَوَتَعَانَ is the greatest, Allah تَبَارَكَوَتَعَانَ is the greatest.

2. Secondly, call out the following four phrases softly and thereafter call them aloud:

أَشْهَدُ أَلَّا إِلٰهَ إِلَّهَ إِلَّا اللهُ

. تَبَارَكَوَتَعَانَ I testify that there is none worthy of worship besides Allah تَبَارَكَوَتَعَانَ

أَشْهَدُ أَلَّا إِلٰهَ إِلَّهَ إِلَّهُ اللهُ

I testify that there is none worthy of worship besides Allah بَبَارَكَ وَتَعَالَى.

I testify that Sayyiduna Muhammad صَلَّانَتَمْعَلَيْهُوَسَلَّمَ is the messenger of Allah تَبَارَكَوَتَعَانَى

66

184 المجموع شرح المهذب ٧١/٣



أَشْهَدُ أَنَّ مُحَمَّدًا رَّسُوْلُ الله



I testify that Sayyiduna Muhammad صَلَّالَنَّهُ عَلَيْهُوسَلَّرَ is the messenger of Allah بَبَارَكَوَتَعَالَ

3. Thirdly, call out:

حَيَّ عَلَى الصَّلَاةْ

Come to salaah.

حَيَّ عَلٰى الصَّلَاةْ

Come to salaah.

4. Fourthly, call out:

حَيَّ عَلَى الْفَلَاحْ

Come to success.

حَيَّ عَلَى الْفَلَاحْ

Come to success.

5. Fifthly, call out:

اَللهُ أَكْبَرَ اللهُ أَكْبَرُ

Allah تَبَارَكَوَتَعَانَ is the greatest, Allah تَبَارَكَوَتَعَانَ is the greatest.

6. Finally, call out:

لَا إِلٰهَ إِلَّهُ إِلَّهُ اللهُ

. تَبَارَكَوَتَعَانَ There is none worthy of worship besides Allah تَبَارَكَوَتَعَانَ







## THE CORRECT PRONUNCIATION OF THE Words of the Adhaan

When calling out the adhaan, one should try to pronounce all the words correctly. In this regard, some of the important points to bear in mind are:

- When reciting الله أخبر الله أخبر (raa) in the first أكبر (akbar) will be read with a fat-hah (2) by joining it to the word (Allahu).<sup>185</sup>
- When reciting أَدْ الله الله الله الله الله إله الله (al-laa) should be pronounced with an empty mouth. Furthermore, the tashdeed (ב) on the letter الما (laam) should not be over-emphasised by stretching the sound of the (laam).

The sukoon (:) on the letter ش (sheen) should be clearly pronounced followed by the م (haa). One should not omit the sukoon and haa م (haa) by joining the م (haa) to the ش (sheen) saying "ashadu" without pronouncing the م (haa) at all. Rather, the correct way of pronouncing it is "ash-ha-du".

When reciting أَنْ عُمَدًا رَسُوْلُ الله (anna) should not be over-emphasised by stretching the sound of the uncertainty (noon) for longer than the duration of a ghunnah. Similarly,

68

185 المجموع شرح المهذب ٩٥/٣



the tashdeed (:) in the letter  $_{\rm f}$  (meem) and  $_{\rm J}$  (raa) should not be over-emphasized by stretching them.

4. When reciting حَيَّ عَلَى الصَّلَاة , the tashdeed (:) on the letter (yaa) in the word يَ عَلَى الصَّلَاة (hayya) should be read completely. The عي (yaa) should not be read without the tashdeed (:) by saying "haya" instead of "hayya". Likewise, the letter و (ain) in the word على (ala) should be pronounced clearly.

When stopping at the end of the word الصَّلَاة (salaah), the : (taa) will be read with a sukoon (:) and thus produce the sound of a  $\mathfrak{a}$  (haa). One will not pronounce the : (taa) by saying hayya alas salaa<u>t.</u>

Similarly, one should ensure that the sound does not resemble that of a  $_{c}$  (haa).

5. When reciting حَيَّ عَلَى الْفَلَاح , when stopping at the word الْفَلَاح (falaah), ensure that the <sub>2</sub> (haa) is pronounced correctly by saying it as a <sub>2</sub> (haa), not as a <u>ه</u>.












## THE MANNER OF CALLING OUT THE ADHAAN OF FAJR

If one is calling out the adhaan of Fajr, then one will give the adhaan in the same manner explained above. The only difference is that one will recite the following words twice after saying  $-\frac{2}{3}$  (hayya alal falaah):<sup>186</sup>

ٱلصَّلَاةُ خَيْرٌ مِّنَ النَّوْمْ

Salaah is better than sleep.







### **REPLYING TO THE ADHAAN**

Adhaan is among the salient symbols of Islam. When adhaan holds such great importance in Deen, then we should show respect to the adhaan by replying to it and not being engaged in any worldly talk at that time. The Fuqahaa have written that it is incorrect to engage in worldly talk at the time of adhaan.<sup>187</sup>

1. On hearing the adhaan, reply to the adhaan by repeating the words that the muadhin has called out.  $^{\rm 188}$ 

- When the muadhin says حَيَّ عَلَى الصَّلَاة (hayya alas salaah) and
  لا حَوْلَ وَلَا قُوَّةَ إِلَّا بِالله (hayya alal falaah), one should recite لا حَوْلَ وَلَا قُوَّةَ إِلَّا بِالله (la hawla wa la quwwata illa billaah).<sup>189</sup>
- During the Fajr adhaan, when the muadhin calls out
  مَتَدَفْتَ وَبَرَرْتَ reply by saying الصَّلَاةُ خَيْرٌ مِنَ النَّوْمُ
- 4. It is mustahab for the one engaged in the recitation of the Quraan Majeed or Dhikr to stop and reply to the adhaan.<sup>191</sup>

187 التهذيب في فقه الإمام الشافعي ٣٣٩/٢

<sup>188</sup> صحيح مسلم، الرقم: ٣٨٥ ، المجموع شرح المهذب ٨٧/٣ ، روضة الطالبين ٣١٣/١

189 صحيح مسلم، الرقم: ٣٨٥ ، روضة الطالبين ٣١٣/١

190 روضة الطالبين ٣١٣/١

e 6

191 المجموع شرح المهذب ٨٨/٣







### DUA AFTER THE ADHAAN

 After the adhaan, one should recite salaat (durood) upon Sayyiduna Rasulullah مَتَأَنَّسَتُعَيَّيَهُوَسَلَّمَ and thereafter recite the following dua:<sup>192</sup>

ٱللَّٰهُمَّ رَبَّ لهٰذِهِ الدَّعْوَةِ التَّامَّةِ وَالصَّلَاةِ الْقَائِمَةِ آتِ مُحَمَّدًانِ الْوَسِيْلَةَ وَالْفَضِيلَةَ وَابْعَثْهُ مَقَامًا خَّمُودًانِ الَّذِيْ وَعَدْتَّهُ إِنَّكَ لَاتُخْلِفُ الْمِيْعَادْ

O Allah بَيَارَكُوَتَعَانَى Rabb of this perfect call and of the established salaah, bestow upon Sayyiduna Muhammad حَالَيْتُعَلَيْهُوَسَارَ 'waseelah' (an extremely high stage in Jannah) and 'fadheelah' (a lofty position that is above all the creation), and grant him the "Maqaam Mahmood" (i.e the honour of interceding to Allah نَبَارَكُوَتَعَانَ to commence the reckoning for the entire creation on the Day of Qiyaamah) which You have promised him, indeed You do not go against Your promise.

2. After reciting the dua after adhaan, the following dua should also be recited:<sup>193</sup>

أَشْهَدُ أَنْ لَا إِلٰهَ إِلَّهَ إِلَّا اللهُ وَحْدَهُ لَا شَرِيْكَ لَهُ وَأَنَّ مُحَمَّدًا عَبْدُهُ وَرَسُوْلُهُ رَضِيْتُ بِاللهِ رَبَّا وَبِمُحَمَّدٍ رَسُوْلًا وَبِالْإِسْلَامِ دِيْنًا

193 صحيح مسلم، الرقم: ٣٨٦



<sup>&</sup>lt;sup>192</sup> صحيح مسلم، الرقم: ٣٨٤ ، صحيح البخاري، الرقم: ٦١٤ (وأما زيادة إنك لا تخلف الميعاد فقد ذكرها البيهقي في السنن الكبرى، ٢٠/١ ) ، المجموع شرح المهذب ٨٣/٣ –٨٧



I bear testimony that there is no deity except Allah تَبَارَكَوَتَعَانَ who is alone and has no partner, and that Sayyiduna Muhammad سَرَّالَلَهُ عَلَيْهُوَسَلَّمَ is His servant and messenger. I am pleased with Allah سَرَّاللَهُ عَلَيْهُوَسَلَمَ as my Rabb, Sayyiduna Muhammad messenger of Allah تَبَارَكَوَتَعَانَ and Islam as my religion.

**Note:** This dua should be recited during the adhaan, after the muadhin calls out the shahaadatain (أَسْهَدُ أَنَّ مُحَمَّدًا رَسُوْلُ الله) as well as after the adhaan.<sup>194</sup>

3. The following duas of adhaan may also be recited:

ٱللَّهُمَّ رَبَّ هٰذِهِ الدَّعْوَةِ التَّامَّةِ وَالصَّلَاةِ الْقَائِمَةِ صَلِّ عَلَى مُحَمَّدٍ وَأَعْطِهِ سُؤْلَهُ يَوْمَ الْقِيَامَةِ<sup>195</sup>

O Allah اَبَّبَارَكَوَتَعَانَ Rabb of this perfect call and established salaah! Send salutations upon Sayyiduna Muhammad حَيَّالَنَّهُ عَلَيْهِوَسَلَمَ (shower Your mercy upon him) and grant him his request (of interceding for all the creation) on the Day of Qiyaamah.

O Allah التَّبَارَكَوَتَعَانَ Rabb of this perfect call and established salaah! Send salutations upon Your slave and Your Rasul صَالَيَهُ عَلَيْهِوَسَالَمَ

194 شرح معاني الآثار للطحاوي، الرقم: ٨٩١–٨٩٣

195 مجمع الزوائد، الرقم: ١٨٧٨

196 مجمع الزوائد، الرقم: ١٨٧٩









(shower Your mercy upon him), and make us among those who will receive his intercession on the Day of Qiyaamah.

ٱللَّهُمَّ رَبَّ هٰذِهِ الدَّعْوَةِ الْقَائِمَةِ وَالصَّلاةِ النَّافِعَةِ صَلِّ عَلٰى مُحَمَّدٍ وَارْضَ عَيِّيْ رِضَاءً لَا سَحَطَ بَعْدَهُ<sup>197</sup>

O Allah ابْتَبَارَكَ وَتَعَانَ Rabb of this established call and beneficial salaah! Send salutations (shower Your mercy) upon Sayyiduna Muhammad مَتَأَلَّشُعَلَيْهُوسَلَمَ You will never be displeased with me.

It is reported in the Hadith that if one recites the above dua and thereafter makes dua to Allah بَبَارَكَوَتَعَانَ, his dua will be accepted.









## DUA AT THE TIME OF THE MAGHRIB ADHAAN

Recite the following dua during the adhaan of Maghrib or after the adhaan:  $^{\scriptscriptstyle 198}$ 

ٱللُّهُمَّ إِنَّ هٰذَا إِقْبَالُ لَيْلِكَ وَإِدْبَارُ كَمَارِكَ وَأَصْوَاتُ دُعَاتِكَ فَاغْفِرْ لِيْ

O Allah ابْبَارَكَوَتَعَانَ. This is the approach of the night and the departure of the day, and these are the voices of Your servants calling out (the muadhins), so forgive me (my sins).









## The Words of Iqaamah and the Sunnah Method of Calling out the Iqaamah

The words of the iqaamah are the same as the words of adhaan. However, when calling out the iqaamah, one will only say each phrase once, with the exception of قَدْ عَامَتِ (qad qaamatis salaah) which will be called out twice. Hence, after حَيَّ عَلَى الْفَلَاح (hayya alal falaah), one will say:

قَدْ قَامَتِ الصَّلَاةُ قَدْ قَامَتِ الصَّلَاةُ

The salaah has been established, the salaah has been established.<sup>199</sup>

2. When calling out the iqaamah, recite two phrases together and only pause after completing both phrases. The manner of calling out each set of two phrases is as follows:<sup>200</sup>

Firstly say:

اَللَّهُ أَكْبَرَ اللَّهُ أَكْبَرُ

Allah تَبَارَكَوَتَعَانَ is the greatest, Allah تَبَارَكَوَتَعَانَ is the greatest.

<sup>199</sup> المجموع شرح المهذب ٣/٣٩-٧١

200 روضة الطالبين ٣١٠/١ ، المجموع شرح المهذب ٣٢٧/ ، ٩٥ ، مغني المحتاج ٣٢٧/١ روضة الطالبين 70.1





Secondly say:

أَشْهَدُ أَلَّا إِلٰهَ إِلَّا اللهُ أَشْهَدُ أَنَّ مُحَمَّدًا رَّسُوْلُ الله



I testify that there is none worthy of worship besides Allah بَتَبَارَكَوَتَعَانَ I testify that Sayyiduna Muhammad سَيَّالَسَّمُعَيَّدِوَسَلَمَّ is the messenger of Allah بَتَبَارَكَوَتَعَانَ.

Thirdly say:

حَيَّ عَلَى الصَّلَاةْ حَيَّ عَلَى الْفَلَاحْ

Come to salaah, come to success.

Fourthly say:

قَدْ قَامَتِ الصَّلَاةُ قَدْ قَامَتِ الصَّلَاةُ

The salaah has been established, the salaah has been established. Fifthly say:

اَللَّهُ أَكْبَرَ اللَّهُ أَكْبَرُ

Allah تَبَارَكَوَتَعَانَ is the greatest, Allah تَبَارَكَوَتَعَانَ is the greatest.

Sixthly say:

لَا إِلٰهَ إِلَّهُ اللَّهُ

.تبارَكَوَتَعَانَ There is none worthy of worship besides Allah تَبَارَكَوَتَعَانَ

Note: The 5 (taa) of the word الصَّلَاة (salaah) in حَيَّ عَلَى الصَّلاة (hayya alas salaah) and in قَدْ قَامَتِ الصَّلاة (qad qaamatis salaah) will be read with a sukoon (:) and thus produce the sound of a د

### ∑ 77 <

#### CHAPTER FIVE



NO CO

(haa). One will not pronounce the i (taa) in both. Similarly, when reading both these phrases in the iqaamah, one will not say hayya alas salaa $\underline{t}i$  hayya alal falaah and qad qaamatis salaa $\underline{t}u$  qad qaamatis salaa $\underline{t}$ . Rather, one will say hayya alas salaa $\underline{h}$  hayya alah falaah and qad qaamatis salaa $\underline{h}$  qad qaamatis salaa $\underline{h}$ .

- 3. Call out the iqaamah with hadr (reciting it in a swift manner).  $^{\scriptscriptstyle 201}$
- 4. The iqaamah will be called out inside the musjid.
- It is preferable that the iqaamah be called out by the person who called out the adhaan.<sup>202</sup>
- Turn your face to the right when saying حَيَّ عَلَى الصَّلَاة (hayya alas salaah) and to the left when saying حَيَّ عَلَى الْفَلَاح (hayya alal falaah).<sup>203</sup>
- 7. Once the iqaamah is being called out for salaah, do not engage in performing the sunnah salaah. Rather, immediately join the fardh salaah. After the fardh salaah, perform the sunnah if it was not performed before the fardh salaah.<sup>204</sup>



### **REPLYING TO THE IQAAMAH**

Reply to the iqaamah in the same way that you reply to the adhaan. However, when replying to قَدْ قَامَتِ الصَّلاَة (qad qaamatis salaah) then say:<sup>205</sup>

أَقَامَهَا اللهُ وَأَدَامَهَا وَجَعَلَنِيْ مِنْ صَالِحِيْ أَهْلِهَا

May Allah تَبَارَكَوَتَعَانَ establish it (salaah) and preserve it and make me from among the pious servants who establish salaah.









### VIRTUES OF THE MUSJID

ِ بَا مَرَبَّ صَلِّ وَسَلِّهُ دَائِمًا أَبَدًا عَلَى حَبْيِبِكَ خَيْرِ الْحُلْقِ كُلِّ **حَ**لَّهُم بِ

 The masaajid have been declared as the most beloved of places to Allah تَبَارَكَوَتَعَالَ.

Sayyiduna Abu Hurairah رَحَوَلِيَنْهُعَنَّهُ reports that Sayyiduna Rasulullah تَبَارَكَوَتَعَانَ said, "The most beloved of places to Allah سَيَّالَنَدُّعَلَيْهِوَسَلَّر the masaajid, and the most disliked of places to Allah تَبَارَكَوَتَعَانَ are the market places."<sup>206</sup>

If one builds a musjid for the pleasure of Allah تَبَارَكَوَتَعَانَ , then
 Allah تَبَارَكَوَتَعَانَ will build a palace for him in Jannah.

Ubaidullah Khawlaani حَمَّدُ أَنَّلَهُ reports that he heard Sayyiduna Uthmaan رَحْعَلَيْنَهُ عَنْهُ say, at the time when people objected to him (making vast changes when extending the musjid of Sayyiduna Rasulullah مَتَاَيَّلَهُ عَلَيْهُ وَسَتَلَمَ



ألله





"Indeed you people have objected to my extension many times, whereas I heard Rasulullah سَرَّالَنَّمُ عَلَيْهُ وَسَلَّرَ musjid for Allah تَبَارَكَوَتَعَانَ seeking the pleasure of Allah تَبَارَكَوَتَعَانَ then Allah تَبَارَكَوَتَعَانَ will build a palace for him in Jannah." According to another Hadith, the person who builds a musjid for the sake of Allah تَبَارَكَوَتَعَانَ will receive a palace in Jannah that is bigger and more spacious than the musjid which he built.<sup>207</sup>







## VIRTUES OF THE ONE WHO GOES TO THE MUSJID TO PERFORM SALAAH

1. Performing wudhu at home and walking to the musjid for salaah is a means of one's sins being forgiven and one's rank being elevated.

Sayyiduna Abu Hurairah رَحَوَالِيَّهُ reports that Sayyiduna Rasulullah said, "Whoever makes wudhu at home and thereafter walks towards a house from the houses of Allah حَرَّالَ تَبَارَكَ وَتَعَالَى in order to complete the obligation of Allah تَبَارَكَ وَتَعَالَى, then for one step he takes, a sin is forgiven, and for the next step he takes, he will be elevated one rank higher."<sup>208</sup>

- 2. Those who come to the musjid are the guests of Allah تَبَارَكَوَتَعَانَ Sayyiduna Amr bin Maimoon رَحْمَدُاللَّهُ reports that Sayyiduna Umar رَحْمَدُاللَّهُ said, "The masaajid are the houses of Allah تَبَارَكَوَتَعَانَ on the earth, and the host takes responsibility to honour the one who visits Him."<sup>209</sup>
- Those who frequent the musjid have been given the title of being from the 'household' of Allah تَبَارَكَوَتَعَانَ and His special servants.

208 صحيح مسلم، الرقم: ٦٦٦

209 المصنف لابن أبي شيبة، الرقم: ٣٥٧٥٨





Sayyiduna Anas رَحَخَالِنَّهُ عَنَّهُ reports that Sayyiduna Rasulullah مَتَأَلَّلَنَّهُ عَلَيْهِ وَسَلَّرَ said, "It is only those who frequent the masaajid who are the household (special servants) of Allah تَبَارَكَ وَتَعَالَى 210

4. Frequenting the musjid is a means of safety for one's imaan and Deen.

Sayyiduna Mu'aaz bin Jabal رَحَوَلَيْنَكَ reports that Sayyiduna Rasulullah حَرَّالَتَدْعَلَيْهُوَسَدَرَ (who hunts man), just like the wolf of goats which seizes the goat that is far off and separates from the flock. Refrain from living in isolation in the valleys (or refrain from isolated opinions) and hold firmly to the Ahlus Sunnah wal Jamaa'ah and remaining with the majority of the Ummah and being connected to the musjid."<sup>211</sup>

5. Frequenting the musjid is a sign of imaan.

Sayyiduna Abu Sa'eed Khudri رَحَوَلَيْنَهُمَنْهُ reports that Sayyiduna Rasulullah حَرَّالَنَّهُ عَلَيْهِ وَسَلَّمَ said, "When you see that a man regularly frequents the musjid then bear witness to his imaan. Allah تَبَارَكُوَتَعَانَ mentions in the Quraan, 'The masaajid of Allah تَبَارَكُوَتَعَانَ are only frequented by those who have imaan in Allah تَبَارَكُوَتَعَانَ and the Last Day."<sup>212</sup>

- <sup>210</sup> مجمع الزوائد، الرقم: ۲۰۳۰
- <sup>211</sup> الترغيب والترهيب، الرقم: ٤٩٩
  - 212 سنن الترمذي، الرقم: ٣٠٩٣





- 6. Those who walk to the musjid in darkness have been given the glad tidings of receiving complete noor on the Day of Qiyaamah.

Sayyiduna Buraidah Aslami رَحَوَالَيَّهُ عَنْهُ reports that Sayyiduna Rasulullah سَكَالَنَّهُ عَلَيْهُ وَسَلَمَ darkness to the masaajid of them receiving complete noor on the Day of Qiyaamah."<sup>213</sup>

 Every time a person proceeds to the musjid in the morning or evening, Allah تَبَارَكَوَتَعَانَ prepares his abode for him in Jannah.

Sayyiduna Abu Hurairah رَحِوَالِيَّهُ reports that Sayyiduna Rasulullah حَيَّالَنَّدُعَلَيْهُوسَلَّر said, "The one who goes to the musjid in the morning and evening, then every time he proceeds to the musjid, Allah تَبَارَكُوَتَعَالَى



213 سنن الترمذي، الرقم: ٢٢٣









### SUNNATS OF THE MUSJID

- 1. Dress appropriately when coming to the musjid.<sup>215</sup>
- 2. Remove any foul odour from your body, clothing or mouth before entering the musjid e.g. after eating onions or something with a foul odour, standing near a fire, etc.<sup>216</sup>
- 3. Apply itr before coming to the musjid if you are able to. $^{217}$
- 4. Proceed to the musjid calmly and in a dignified manner. Do not come to the musjid running.<sup>218</sup>
- 5. Enter the musjid in the state of wudhu. It is makrooh to enter the musjid without wudhu.<sup>219</sup>
- 6. Recite the masnoon duas when proceeding to the musjid. Some of the masnoon duas are:

#### Dua One:

The one who recites the following dua when leaving for the musjid acquires the special mercy of Allah بتبازك وَتَعَالَى, and

86

5. 7/

<sup>215</sup> سورة الأعراف: ٣١ ، شرح معاني الآثار، الرقم: ٢٢١٤ ، الإقناع في حل ألفاظ أبي شجاع ١٢٤/١

seventy thousand malaa'ikah (angels) make dua for his forgiveness.<sup>220</sup>

ٱللَّٰهُمَّ إِنِّي أَسْأَلُكَ بِحَقِّ السَّائِلِيْنَ عَلَيْكَ وَأَسْأَلُكَ بِحَقِّ مَّشَايَ هٰذَا فَإِنِّي لَمُ أَخْرُجْ أَشَرًا وَلَا بَطَرًا وَلَا رِيَاءً وَلَا سُمْعَةً وَحَرَجْتُ اِتِّقَاءَ سَحَطِكَ وَابْتِغَاءَ مَرْضَاتِكَ فَأَسْأَلُكَ أَنْ تُعِيْذَيِيْ مِنَ النَّارِ وَأَنْ تَغْفِرَ لِيْ ذُنُوْبِيْ إِنَّهُ لَا يَغْفِرُ الذُّنُوْتِ إِلَّا أَنْتَ

O Allah التياركوتعالى I beg You, through the intermediary of those who turn to You in dua, and I beg You, through the intermediary of this walking of mine - for indeed I have neither come out due to pride, nor boastfulness, nor to show off, nor to impress people. I have come out fearing Your anger and seeking Your pleasure. Thus, I beg You to save me from the fire (of Jahannum) and to forgive my sins, indeed only You can forgive sins.

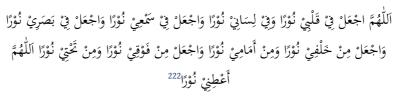
Note: In the narration of Musnad Ahmad, it is also mentioned that seventy thousand malaa'ikah (angels) make dua for his forgiveness and he receives the special mercy of Allah تَبَارِكَوَتَعَانَ until he completes his salaah.<sup>221</sup>



<sup>220</sup> سنن ابن ماجة، الرقم: ٧٧٨

<sup>221</sup> مسند أحمد، الرقم: ١١١٥٦





O Allah البَّبَارَكَوَتَعَانَ Instil in my heart noor, and in my tongue noor, and instil in my hearing noor, and instil in my vision noor, and place behind me noor, and before me noor, and place above me noor, and below me noor. O Allah البَّارَكَوَتَعَانَ Bless me with noor.

- 7. Enter the musjid with the right foot.<sup>223</sup>
- 8. Recite the masnoon duas when entering the musjid. Some of the masnoon duas are as follows:<sup>224</sup>

#### Dua One

بِسْمِ اللهِ وَالصَّلاَةُ وَالسَّلاَمُ عَلَى رَسُوْلِ اللهِ ٱلْلَهُمَّ افْتَحْ لِيْ أَبْوَابَ رَحْمَتِكَ25

In the name of Allah تَبَارَكَوَتَعَانَ. May peace and salutations be upon Sayyiduna Rasulullah مَتَأَلَّسَّمُعَلَيْهِوَسَلَّرَ, open for me the doors of Your mercy.







#### Dua Two

الْلَهُمَّ افْتَحْ لَنَا أَبْوَابَ رَحْمَتِكَ وَسَهِّلْ لَنَا أَبْوَابَ رِزْقِكَ22

O Allah بَبَارَكَوَتَعَانَ, open for us the doors of Your mercy and make easy for us the avenues of Your sustenance.

#### Dua Three

بِسْمِ اللهِ وَالصَّلاَةُ وَالسَّلاَمُ عَلٰى رَسُوْلِ اللهِ رَبِّ اغْفِرْ لِيْ ذُنُوبِيْ وَافْتَحْ لِيْ أَبْوَابَ رَحْمَتِكَ<sup>227</sup>

In the name of Allah تَبَارَكَ وَتَعَالَى. May peace and salutations be upon Sayyiduna Rasulullah صَلَّالَنَّهُ عَلَيْهُ وَسَلَّرَ. O my Rabb, forgive my sins and open for me the doors of Your mercy.

Dua Four

أَعُوْذُ بِاللهِ العَظِيمِ وَبِوَجْهِهِ الْكَرِيْمِ وَسُلْطَانِهِ القَدِيْمِ مِنَ الشَّيْطَانِ الرَّجِيْمِ<sup>228</sup>

I seek protection in Allah بَبَارَكَوَتَعَانَ, the most great, and (I seek protection) in His noble countenance and in His eternal might and power from the accursed Shaitaan.

Through reciting the above dua, one will receive divine protection from Shaitaan for the entire day.

226 مستخرج أبي عوانة، الرقم: ١٢٣٦ ، مصنف عبد الرزاق، الرقم: ١٦٦٦

227 سنن الترمذي، الرقم: ٣١٤

228 سنن أبي داود، الرقم: ٤٦٦





- 9. Make the intention of nafl i'tikaaf for as long as you will remain in the musjid.<sup>229</sup>
- 10. Perform two rakaats of Tahiyyatul Musjid upon entering.<sup>230</sup>
- 11. Do not carry out any business transaction in the musjid.<sup>231</sup>
- 12. Do not make any announcement for lost items in the musjid.<sup>232</sup>
- Do not raise your voice or make a noise in the musjid and in the area surrounding the musjid.<sup>233</sup>
- 14. Ensure that you switch off your cellphone when entering the musjid so that it does not cause a disturbance to those engaged in performing salaah and other ibaadaat.<sup>234</sup>
- 15. Do not take photos or make videos while in the musjid. Taking photos or making videos of animate objects is haraam in Islam, and doing so in the musjid is an even greater sin.<sup>235</sup>
- 16. While speaking in the musjid, it is makrooh to raise one's voice.<sup>236</sup>



١٤



- l as this
- 17. Do not quarrel or argue with anyone in the musjid as this violates the sanctity of the musjid.  $^{\scriptscriptstyle 237}$
- It is better for one not to use the musjid as a thoroughfare (to pass through to the other side).<sup>238</sup>
- 19. Do not force yourself into the front saff if there is insufficient space, thereby causing inconvenience to others.<sup>239</sup>
- 20. You should not perform salaah in such a place in the musjid that obstructs the free movement of the musallis e.g. performing salaah at the entrance, thereby preventing others from passing.<sup>240</sup>
- 21. Do not pass in front of a person performing salaah. However, if he has a sutrah placed in front of him, it is permissible to pass in front of the sutrah.<sup>241</sup>
- 22. It is not permissible to remove any item from the musjid that has been given as waqf for the musjid.<sup>242</sup>





- 23. Every musalli has an equal right in the use of the musjid and its items. Hence, it is not permissible for one to reserve any place or item of the musjid for himself in the manner that he does not allow others to use that item or place.<sup>243</sup>
- 24. It is not permissible to make a person move from his place in the musjid so that someone else can sit in his place.<sup>244</sup>
- 25. Do not crack your knuckles while in the musjid. Similarly, do not intertwine your fingers while seated in the musjid.<sup>245</sup>
- 26. Do not mess or soil the musjid e.g. by spitting in the musjid or blowing one's nose and allowing the dirt to fall onto the ground.<sup>246</sup>
- 27. Remain calm and dignified while in the musjid and do not be unmindful of the sanctity of the musjid. Some people, whilst waiting for the salaah to commence, fidget with their clothing or play with their cell phones. This is against the honour and respect of the musjid.<sup>247</sup>

<sup>243</sup> سنن أبي داود، الرقم: ٨٦٢ ، شرح النووي على مسلم ١٦٢/١٤ ، ١٦٢/١٤ <sup>244</sup> صحيح البخاري، الرقم: ٢٢٧٠ ، الجموع شرح المهذب ٢٩٣/٤ ، التهذيب في فقه الإمام الشافعي ٣٥١/٢ <sup>245</sup> مجمع الزوائد، الرقم: ٢٠٤٧ ، الترغيب والترهيب، الرقم: ٤٥٠ ، المجموع شرح المهذب ٢٩١/٤ ، مغني المحتاج ٢٥٢/١ ، التهذيب في فقه الإمام الشافعي ٢٠١٣ <sup>246</sup> صحيح مسلم، الرقم: ٥٣٣ ، صحيح البخاري، الرقم: ٤١٥ ، المجموع شرح المهذب ٢٥/٢ <sup>247</sup> سورة الحج: ٣٢ ، سورة البقرة: ١١٤ ، المجموع شرح المهذب ٢٩١/٤ ، مغني المحتاج ٢٥٢/١

92



- 28. Assist in keeping the musjid clean and tidy.  $^{\rm 248}$
- 29. Do not bring into the musjid infants, insane people or children who are underage and do not know the aadaab (etiquettes) of the musjid.<sup>249</sup>
- 30. While in the musjid, remain constantly engaged in the aa'maal of the musjid e.g. Dhikr of Allah بَبَارِكَوَتَعَانَ, tilaawah of the Quraan Majeed, salaah, etc.<sup>250</sup>
- 31. Apart from going to the musjid to perform salaah, if there is a program being held in the musjid, then one should make the intention of going to the musjid to acquire the knowledge of Deen. If one has the ability to teach Deen then one should make the intention of coming to the musjid to impart the knowledge of Deen to people if one finds the opportunity to do so.<sup>251</sup>
- 32. Together with keeping the musjid clean, also keep the musjid fragranced by burning oudh, etc.<sup>252</sup>
- 33. If you are feeling sleepy in the musjid then change your place by moving and sitting in a different place in the musjid,

248 سنن ابن ماجة، الرقم: ٧٥٧ ، الترغيب والترهيب، الرقم: ٤٢٨ ، مجمع الزوائد، الرقم: ١٩٤٩ ، المجموع شرح المهذب ١٤٢/٢

93

249 المجموع شرح المهذب ١٤١/٢

<sup>250</sup> شعب الإيمان، الرقم: ١٧٦٣ ، صحيح مسلم، الرقم: ٢٨٥ ، مجمع الزوائد، الرقم: ٢٠٣٩ ، بحر المذهب ٣٢٨/٣

- <sup>251</sup> سنن ابن ماجة، الرقم: ٢٢٧ ، سنن أبي داود، الرقم: ٤٧٢
- 252 سنن الترمذي، الرقم: ٥٩٤ ، المصنف لابن أبي شيبة، الرقم: ٧٥٢٣





provided it is not at the time when the khutbah is in progress. Through moving to another place, one's sleepiness will be removed.<sup>253</sup>

- 34. After the adhaan has been called out, if you have not performed the salaah, then do not leave the musjid without a valid excuse.<sup>254</sup>
- 35. Leave the musjid with the left foot. $^{255}$
- 36. Recite the masnoon dua upon leaving the musjid.<sup>256</sup>

#### Dua One:

بِسْمِ اللهِ وَالصَّلاَةُ وَالسَّلاَمُ عَلَى رَسُولِ اللهِ ٱللَّهُمَّ إِنِّي أَسْأَلُكَ مِنْ فَضْلِكَ 257

In the name of Allah تَبَارَكَوَتَعَانَ. May peace and salutations be upon Sayyiduna Rasulullah مَتَبَارَكَوَتَعَانَ. O Allah تَبَارَكَوَتَعَانَ. I ask You for Your bounties.

Dua Two:

بِسْمِ اللهِ وَالصَّلاَةُ وَالسَّلاَمُ عَلَى رَسُوْلِ اللهِ رَبِّ اغْفِرْ لِيْ ذُنُوْبِيْ وَافْتَحْ لِيْ أَبْوَابَ فَضْلا بَ







In the name of Allah تَبَارَكَوَتَعَانَ. May peace and salutations be upon Sayyiduna Rasulullah مَتَأَلَنَدُعَلَيَهُوسَلَّرَ. O Allah بَتَبَارَكَوَتَعَانَ forgive for me my sins and open for me the doors of Your bounties.

### Dua Three:

ٱللَّهُمَّ اعْصِمْنِيْ مِنَ الشَّيْطَانِ الرَّجِيْمِ<sup>259</sup>

O Allah ابْتَارَكُوَتَعَالَ Protect me from the accursed Shaitaan.

- 37. Keep your heart attached to the musjid i.e. when leaving the musjid after one salaah, make the intention of coming to the musjid for the next salaah and await it with eagerness.<sup>260</sup>
- 38. Do not decorate the musjid (e.g. by engraving the walls etc.).This is makrooh.<sup>261</sup>

95

<sup>260</sup> صحيح مسلم، الرقم: ٢٥١ ، صحيح البخاري، الرقم: ١٤٢٣

261 سنن أبي داود، الرقم: ٤٤٨ ، ٤٤٩ ، المجموع شرح المهذب ١٤٤/٢

<sup>259</sup> سنن ابن ماجة، الرقم: ٧٧٣

# CHAPTER SEVEN

كَا مرَبَّ صَلَ وَسَلَّهُ دَائِمًا أَبَدًا عَلَى حَبْيِبِكَ خَيْرِ الْحُلْقِ كَلِّهِ مَ عَجَلَتَ

## **MEN'S SALAAH**

The lofty position which salaah holds in the life of a Muslim does not require any explanation. The fact that it will be the first aspect regarding which a person will be questioned on the Day of Qiyaamah is sufficient proof of its importance.

Sayyiduna Rasulullah سَبَأَلَنْلَهُ عَلَيْهُ وَسَلَمَ said:

إن أول ما يحاسب الناس به يوم القيامة من أعمالهم الصلاة قال يقول ربنا جل وعز لملائكته وهو أعلم انظروا في صلاة عبدي أتمها أم نقصها فإن كانت تامة كتبت له تامة وإن كان انتقص منها شيئا قال انظروا هل لعبدي من تطوع فإن كان له تطوع قال أتموا لعبدي فريضته من تطوعه ثم تؤخذ الأعمال على ذاكم<sup>262</sup>

Indeed the first action for which people will be called to account for on the Day of Qiyaamah will be their salaah. Our Rabb will say to the malaa'ikah (angels), while Allah تِبَارِكَوْرَتَعَانَ has complete knowledge over everything, "Look at the (fardh) salaah of my servant; has he performed



ألله



#### CHAPTER SEVEN

it in a complete and perfect manner or has he performed it in a deficient manner?" If his salaah was performed in a complete and perfect manner, the complete reward will be recorded for him. If there was some deficiency in his salaah, Allah تَبَارِكَوَتَعَانَ will say to the malaa'ikah (angels), "Compensate for the deficiency in his fardh salaah through his nafl salaah. Thereafter, other ibaadaat will follow the same pattern."







### **CORRECT TIME AND MANNER**

**MEN'S SALAAH** 

Just as the performance of salaah is important, carrying it out in the preferred time and in the correct manner is equally important.

Sayyiduna Rasulullah مَرَالَنَدُعَانِدُونَتَ said, "When a person offers his salaah on its prescribed time with proper wudhu, fulfilling its qiyaam (standing posture), ruku and sajdah in the correct manner with the desired level of concentration and devotion, then the salaah rises up in a bright and beautiful form saying to him, 'May Allah جَرَادَوَتَعَالَ safeguard you as you have safeguarded me.' (On the contrary,) if a person does not perform his salaah on its prescribed time, nor does he perform a proper wudhu or fulfil his ruku and sajdah in the correct manner and with the desired level of concentration, then the salaah rises up in an ugly and dark form and curses him saying, 'May Allah أَمَاكُ destroy you as you have destroyed me.' The salaah then rises to the point where Allah جَرَادَوَتَعَالَ wishes, and thereafter it is folded like a dirty rag and flung on his face."<sup>263</sup>



263 مجمع الزوائد، الرقم: ١٦٧٧







## Admonition for those who Neglect Salaah with Jamaat in the Musjid

It was the burning desire of Rasulullah سَيَّالَنَدُعَتِدُوسَتَرَ that the men of the Ummah perform their Salaah with jamaat in the musjid. Rasulullah سَيَّالَنَّهُ عَلَيْهُ وَسَتَرَ used to be greatly hurt when he learnt of people performing their salaah at their homes that he said: "Had it not been for the women and children, I would have commanded a group of youth to gather firewood and set fire to the dwellings of those people who perform their salaah at their homes without any excuse."<sup>264</sup>

The Sahaabah رَحَوَّالِيَّذَهُمَ had once seen Sayyiduna Rasulullah رَحَوَّالِيَّذَهُمَ weeping. On enquiring from him as to what caused him to weep, he said: "I was shown by Allah تَبَارَكَوَتَعَالَ that among the signs of Qiyaamah are that the people from my Ummah will discard their Salaah and follow their (evil) desires."<sup>265</sup>



265 الإشاعة لأشراط الساعة صر ١٧١



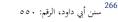
<sup>264</sup> صحيح مسلم، الرقم: ٦٥١ ، مسند أحمد، الرقم: ٨٧٨٢

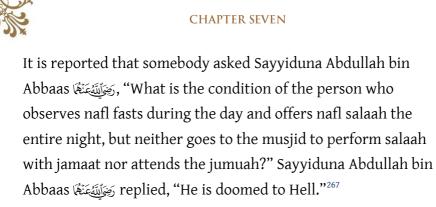




## THE PRACTICE OF SAHAABAH رَضَوَٰلِيَّهُ عَنْهُمُ REGARDING CONGREGATIONAL SALAAH

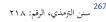
Sayyiduna Abdullah bin Masood نَخْوَاللهُعَنْهُ is reported to have said: "Guard your five daily salaah through performing it at a place where the adhaan is called out (i.e. the musjid). Verily performing these (fardh) salaah in the musjid is from the sunan huda (the prescribed acts of worship in Deen). Allah تَبَارَكُوَتَعَالَى has prescribed for His Nabi صَرَّالِللَّهُ عَلَيْهِ وَسَلَّرَ sunan huda (such acts of worship which are complete guidance for you). During the none would omit the jamaat متأَلِّنَدُعَلَيْه وَسَلَمَ salaah in the musjid except an open munaafiq (an open hypocrite), to such an extent that even a sick person would not remain absent from the congregational salaah in the musjid. Rather, he would be taken to the musjid while being supported on the shoulders of two men. Each one of you (the Sahaabah has a specified place in his home reserved for performing (رَجَوَاللَّهُ عَنْقُرْ nafl salaah, etc. However, if you begin performing your fardh salaah at home and leave attending the congregational prayer in the musjid, then you will be abandoning the emphasized sunnah of Nabi صَيَّالَتُنْعَلَيْهِ وَسَلَّر As soon as you will abandon his mubaarak sunnah, you will certainly go astray."266

















## Before Salaah

- Prepare for salaah well in advance, before the salaah time enters, and ensure that you are not only physically prepared but you are also mentally conscious that you are going to present yourself in the court of Almighty Allah بترازفوتغان.<sup>268</sup>
- 2. Ensure that you perform every salaah on its prescribed time with jamaat in the musjid.<sup>269</sup>
- 3. Try your level best to perform every salaah with takbeeratul ihraam (join the salaah from the very first takbeer).<sup>270</sup>
- 4. Ensure that your body, clothing and the place in which you are performing salaah are clean.<sup>271</sup>
- 5. Before commencing salaah, ensure that your clothing is decent and loose-fitting. Refrain from wearing clothing which is not in keeping with the respect and sanctity of salaah, and clothing which has pictures or inscriptions upon it.<sup>272</sup>

- 268 سورة النساء: ١٤٢ ، سورة الفتح: ٢٩ ، سورة النور: ٣٧ ، مغني المحتاج ٤٢٤–٤٢٤
  - 269 مسند أحمد، الرقم: ٨٧٩٦ ، سنن أبي داود، الرقم: ٥٥٠
- <sup>270</sup> المصنف لابن أبي شيبة، الرقم: ٣١٣٥ ، ٣١٣٧ ، سنن الترمذي، الرقم: ٢٤١ ، مغني المحتاج ٢٢/١
  - 271 مغني المحتاج ٤٣١/١ مغني ا
  - 272 الإقناع في حل ألفاظ أبي شجاع ١٢٤/١ ، المجموع شرح المهذب ١٢٩/٣



6. Ensure that you perform salaah with a topi as it was the sunnah practice of Sayyiduna Rasulullah سَرَاَلَنَهُ عَلَيْهُ وَسَالَمَ and the Sahaabah رَضَالَتُهُ to perform salaah while wearing a topi.<sup>273</sup>







## QIYAAM

- 1. When intending to perform salaah, stand and face the  $qiblah.^{\rm 274}$
- 2. When standing for salaah, stand with utmost respect. Face both feet towards the qiblah and keep a gap of approximately one hand span between them. When performing salaah in congregation, straighten the saffs (rows) and stand as close to each other as possible, without leaving any gaps in between. The feet should not be spread apart in such a manner that the toes of one person touch the toes of the next person.<sup>275</sup>
- 3. Thereafter, make the intention of the salaah that you are performing and raise your hands until your thumbs are in line with the earlobes and the tips of your fingers are in line with the upper portion of your ears.<sup>276</sup>
- 4. It is compulsory to say the takbeer in such a manner that you can hear yourself.<sup>277</sup>
- 5. Commence the takbeer (Allahu Akbar) with raising your hands and end the takbeer with folding the hands.<sup>278</sup>

274 مغنى المحتاج ٣٤١/١ ، روضة الطالبين ٣١٨/١

275 المجموع شرح المهذب ٨٨/٤ ، ١٦٦/٣ ، ٢٣٤/١ ، الغرر البهية ٣٢٩/١

276 مغني المحتاج ٣٥٣/١ ، روضة الطالبين ٣٣٨/١ ، المجموع شرح المهذب ١٨٤/٣





- 5. When raising the hands to the ears, ensure that the palms are facing the qiblah and the fingers are slightly apart from each other. The hands should be exposed when raising them (i.e. they should not be concealed in the sleeves, in a shawl, etc.).<sup>279</sup>
- 7. At the time of reciting the takbeeratul ihraam (takbeer-e-tahreemah), ensure that your gaze is towards the place of sajdah and your head is slightly lowered.<sup>280</sup>
- 8. Fold the the hands below the chest and above the navel. $^{281}$
- Grasp the wrist of the left hand with the right hand and place the fingers of the right hand on the forearm of the left hand.<sup>282</sup>
- 10. Once you have commenced your salaah, recite Dua-ul Istiftaah silently:<sup>283</sup>

وَجَّهْتُ وَجْهِيَ لِلَّذِيْ فَطَرَ السَّمَاوَاتِ وَالْأَرْضَ حَنِيْفًا مُسْلِمًا وَمَا أَنَا مِنَ الْمُشْرِكِيْنَ إِنَّ صَلَاتِيْ وَنُسُكِيْ وَمَحْيَايَ وَمَمَاتِيْ لِلَهِ رَبِّ الْعَالِمِيْنَ لَا شَرِيْكَ لَهُ وَبِذلِكَ أُمِرْتُ وَأَنَا مِنَ الْمُسْلِمِيْنَ

> <sup>278</sup> المجموع شرح المهذب ١٨١/٣ ، ١٨٥ ، مغني المحتاج ٣٦١/١ <sup>279</sup> المجموع شرح المهذب ١٨٥/٣ ، ١٨١ ، روضة الطالبين ١٣٨/١ ، الغرر البهية ١٨٢/٢ <sup>280</sup> مغني المحتاج ١٨٩/٣ ، ٦٦٢ ، المنهاج القويم صـ ٩٧ ، المجموع شرح المهذب ١٨٩/٣ <sup>281</sup> المجموع شرح المهذب ١٨٧/٣ ، مغني المحتاج ٢٤/١ المجموع شرح المهذب ١٨٧/٣ ، مغني المحتاج ٢٤/١ روضة الطالبين ١/٥٣





I turn my face towards the One who created the heavens and the earth, while remaining on the right path without any deviation, in complete submission, and I am not of those who ascribe partners with Allah تَبَارَكُوَتَعَانَ. Indeed, my salaah, my rituals, my living and my dying are for Allah تَبَارَكُوَتَعَانَ, the Rabb of the worlds. He has no partner, and this is what I have been commanded with, and I am from those who submit (to Allah (تَبَارَكُوَتَعَانَ).

11. Recite Ta'awwudh. Ta'awwudh is to recite:<sup>284</sup>

Ta'awwudh is to recite:

أَعُوْذُ بِاللهِ مِنَ الشَّيْطَانِ الرَّجِيْم

I seek protection in Allah تَبَارَكَ وَتَعَالَ from the accursed Shaitaan.<sup>285</sup>

**Note:** The Dua-ul Istiftaah and Ta'awwudh will be recited by the munfarid (the one performing salaah individually) as well as the imaam and muqtadi (the one following the imaam).<sup>286</sup>

12. Thereafter commence the qiraat of Surah Faatihah followed by a surah or any portion of the Quraan Majeed. Before commencing the recitation of surah faathihah, recite the tasmiyah as it is part of surah faatihah.<sup>287</sup>

> 284 المجموع شرح المهذب ١٩٥/٣ ، ١٩٧ ، روضة الطالبين ٢٤٧/١ ٣٤٨-٣٤٧ 285 المجموع شرح المهذب ١٩٥/٣ ، ١٩٧ ، روضة الطالبين ٢٤٧/١ 286 المجموع شرح المهذب ١٩٢/٣ ، ١٩٢/٣ 287 المجموع شرح المهذب ١٩٨/٣ ، روضة الطالبين ٢٤٨/١ ، ٣٥٣-٣٥٣ ، مغني المحتاج ٣٨٠/١



بِسْمِ اللهِ الرَّحْمٰنِ الرَّحِيْم

In the name of Allah تَبَارَكَوَتَعَالَ, the most kind, the most merciful

**Note:** If you are the imaam, then recite the tasmiyah aloud in all jahri salaah (salaah in which qiraat is recited aloud)

- 13. Upon the completion of Surah Faatihah, you should say "aameen". If you are performing salaah behind the imaam, then when the imaam completes Surah Faatihah, you should say the "aameen" aloud. The imaam should also say "aameen" aloud.<sup>288</sup>
- 14. If you are commencing a surah after reciting Surah Faatihah, then you should recite tasmiyah before commencing the surah. If you are the imaam in a jahri salaah, then recite the tasmiyah aloud.<sup>289</sup>

**Note:** If you are a muqtadi in a jahri salaah (a salaah in which qiraat is read aloud), then only recite Surah Faatihah behind the imaam. You should not recite any surah after reciting Surah Faatihah. Recite Surah Faatihah in the saktah of the imaam i.e. when the imaam completes reciting Surah Faatihah.

288 المجموع شرح المهذب ٢٢٧/٣ ، ٢٢٧

289 روضة الطاليين ٢٤٧/١ روضة



If you are a muqtadi in a silent salaah, then recite Surah Faatihah upon commencing the salaah followed by a surah or any portion of the Quraan Majeed.<sup>290</sup>

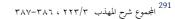
15. If you are performing a three or four rakaat fardh salaah, then in the third and fourth rakaat you will only recite Surah Faatihah. You should not recite any surah after reciting Surah Faatihah.

**Note:** In the third and fourth rakaat of a fardh salaah, Surah Faatihah will be recited by the imaam, muqtadi and munfarid (the one performing salaah alone).

In all rakaats of sunnah and nafl salaahs, surah faatihah and a surah will be recited.<sup>291</sup>



<sup>&</sup>lt;sup>290</sup> روضة الطالبين ٣٤٧/١ ، الأم للإمام الشافعي رحمه الله ١٧٤/٧ ، مغني المحتاج ٣٨١/١ ، منهاج الطالبين صـ ٢٦











## Ruku and I'tidaal

1. When you have completed the recitation of Surah Faatihah and the qiraat, pause for a moment and thereafter raise the hands (as explained in takbeeratul ihraam) while saying takbeer and go into ruku.<sup>292</sup>

**Note:** The takbeeraat intiqaaliyyah (takbeer which is recited when moving from one posture to another) should be commenced as soon as one begins moving to the next posture and should only be completed when one reaches that posture.<sup>293</sup>

- Ensure that your back is kept in a straight line (completely level without bending it). Similarly, your hands and legs should be kept straight.<sup>294</sup>
- 3. Keep your head straight and in line with your back. You should neither raise your head nor lower it.<sup>295</sup>
- 4. Grasp the knees firmly with the fingers spread apart.<sup>296</sup>
- 5. Fix the gaze on the place of sajdah in the posture of ruku.<sup>297</sup>

<sup>292</sup> المجموع شرح المهذب ٢٥٢/٣

293 ,وضة الطاليين 1/٥٥٥-٣٥٦

294 سنن أبي داود، الرقم: ٧٣٤ ، حاشية سنن أبي داود ١٠٧/١ ، المجموع شرح المهذب ٢٦٤/٣ ، روضة الطالبين ٢٥٥/١

<sup>295</sup> المجموع شرح المهذب ٢٦٤/٣ 296 , وضة الطالبين ١/٥٥٥







- 6. Ensure that the arms are kept away from the body.<sup>298</sup>
- Recite the following tasbeeh thrice or any odd number of times:<sup>299</sup>

سُبْحَانَ رَبِّيَ الْعَظِيْم

Glorified is my Rabb, the most great.

8. After reciting the tasbeeh, stand up from ruku while saying the tasmee':<sup>300</sup>



Allah تَبَارَكَوَتَعَانَ hears the one who praises Him.

- 9. Raise the hands (as explained in takbeer atul ihraam) and place them on the sides.  $^{\rm 301}$
- 10. Recite the tahmeed:<sup>302</sup>

رَبَّنَا لَكَ الْحَمْد

O our Rabb, for You alone is all praise.

<sup>297</sup> مغني المحتاج ٢٢٢/١ <sup>298</sup> المجموع شرح المهذب ٢٦٤/٣ <sup>299</sup> روضة الطالبين ٢٦٦/١ ، المجموع شرح المهذب ٣٢٦/٣ <sup>300</sup> المجموع شرح المهذب ٢٧١/٣ المجموع شرح المهذب ٢٧١/٣ المجموع شرح المهذب ٢٧١/٣







**Note:** The tasmee' and tahmeed will be recited by the imaam, muqtadi and the munfarid (one performing salaah alone).<sup>303</sup>

11. Stand up erect with tumaaninah (the body should be completely at ease) before going into sajdah.<sup>304</sup>



<sup>303</sup> المجموع شرح المهذب ٢٧١/٣ 304 روضة الطالبين ٣٥٧/١







## Sajdah

- 1. Say the takbeer, and without raising your hands, proceed into sajdah.<sup>305</sup>
- 2. Keep the hands on the knees while proceeding into sajdah. $^{306}$
- 3. First place the knees on the ground, then the palms, and lastly the forehead and the nose together.<sup>307</sup>
- Place the palms on the ground in such a way that the fingers are parallel to the ears and the bottom portions of the palms (the wrists) are in line with the shoulders.<sup>308</sup>
- 5. Keep the fingers closed and facing towards the qiblah.<sup>309</sup>
- 6. Keep the elbows raised off the ground.<sup>310</sup>
- 7. Keep the hands away from the sides.<sup>311</sup>
- 8. Fix the gaze on the place of sajdah.<sup>312</sup>
- 9. Keep a gap between the stomach and thighs.<sup>313</sup>





- NO CO
- 10. Keep both the feet on the ground with the toes facing the qiblah. Keep a gap of one hand span between your feet in sajdah.<sup>314</sup>
- 11. Recite the following tasbeeh thrice or any odd number of times:<sup>315</sup>



Glorified is my Rabb, the most high.

12. Say the takbeer and sit up. This position is called i'tidaal.<sup>316</sup>



- 313 روضة الطالبين ٣٦٤/١
- <sup>314</sup> التلخيص الحبير، الرقم: ٣٨١ ، روضة الطالبين ٣٦٤/١ -٣٦٥
  - <sup>315</sup> الحاوي الكبير ١٢٠/٢ ، روضة الطالبين ٣٦٤/١
    - 316 روضة الطالبين ٢١٥/١







## Jalsah

- 1. In the posture of jalsah, place your palms on your thighs with your fingertips close to your knees.<sup>317</sup>
- 2. Keep your fingers joined.<sup>318</sup>
- 3. Fix the gaze on the place of sajdah while in jalsah.<sup>319</sup>
- 4. Keep the right foot erect with its toes pressing against the ground and facing towards the qiblah. Place the left foot flat whilst sitting on it.<sup>320</sup>
- 5. Remain in the position of jalsah with the body being completely at ease and calm before proceeding into the second sajdah.<sup>321</sup>
- 6. Recite the following dua in jalsah:<sup>322</sup>

ٱلَلَّهُمَّ اغْفِرْ لِيْ، وَارْحَمْنِيْ، وَعَافِنِيْ، وَاجْبُرْنِيْ، وارْفَعْنِيْ، وَاهْدِنِيْ، وَارْزُقْنِيْ

O Allah بَبَارَكَوَتَعَانَى, forgive me, show mercy to me, keep me in ease, remove my weakness, raise me in rank, guide me and bless me with sustenance.

317 , مضة الطالبين ٣٦٥/١ <sup>318</sup> روضة الطالبين ٣٦٤/٣ ، المجموع شرح المهذب ١٨٥/٣ <sup>319</sup> مغنى المحتاج ٤٢٢/١ ، المجموع شرح المهذب ١٨٩/٣ <sup>320</sup> المجموع شرح المهذب ٣/٢٨٨ 321 روضة الطالبين ٣٦٥/١ <sup>322</sup> المجموع شرح المهذب <sup>322</sup>

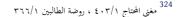




- NO CON
- 7. Say the takbeer and proceed to the second sajdah as normal.  $^{\scriptscriptstyle 323}$
- 8. Rise up from the second sajdah into the sitting position for a few moments. This posture is called jalsatul istiraahah. It is sunnah to begin the takbeer when getting up from the sajdah and terminate it upon reaching the position of qiyaam.<sup>324</sup>



<sup>323</sup> المجموع شرح المهذب ۲۹۰/۳







## Second Rakaat

- 1. When rising from sajdah, first raise the forehead and nose, then the palms and lastly the knees.
- 2. While standing up for the second rakaat, take support from the ground by placing both your hands on it.<sup>325</sup>
- Perform the second rakaat as normal (with the exception of Dua-ul Istiftaah).<sup>326</sup>



<sup>&</sup>lt;sup>325</sup> الأم للإمام الشافعي رحمه الله ١٣٩/١ ، المجموع شرح المهذب ٢٩١/٣







## Qa'dah and Salaam

1. After the second sajdah of the second rakaat, sit in the position of tawarruk i.e. sit on the left buttock and bring the left foot out from beneath the shin of the right leg. Keep the right foot erect with the toes facing the qiblah.<sup>327</sup>

**Note:** Sitting in the position of tawarruk applies to a salaah that has one qa'dah i.e. a two rakaat salaah and the last qa'dah of a four rakaat salaah. As for the first qa'dah of a three or four rakaat salaah, one will sit in the position of iftiraash i.e. one will keep the right foot erect with the toes facing the qiblah and one will sit on the left foot keeping it flat on the ground.

2. When sitting for tashahhud, close the three fingers of the right hand i.e the middle finger and the two fingers besides it. The shahaadah finger (index finger) and the thumb will be left open but the thumb will be joined to the side of the shahaadah finger. As for the left hand, leave the fingers spread out on the edge of the thigh. The fingers will be left in the natural position and will not be joined together.<sup>328</sup>

- <sup>327</sup> منهاج الطالبين صد ٢٨ ، المجموع شرح المهذب ٢٩٨/٣
- <sup>328</sup> المجموع شرح المهذب ٣٠١/٣ ، مغني المحتاج ٤٠٦/١

3. Recite the tashahhud:<sup>329</sup>

الَتَّحِيَّاتُ الْمُبَارَكَاتُ الصَّلَوَاتُ الطَّيِبَاتُ لِلَٰهِ السَّلَامُ عَلَيْكَ أَيُّهَا النَّبِيُّ وَرَحْمَةُ اللَّهِ وَبَرَكَاتُهُ سَلَامٌ عَلَيْنَا وَعَلَى عِبَادِ اللهِ الصَّالِحِيْنِ أَشْهَدُ أَنْ لَا إِلٰهَ إِلَّا اللَّهُ وَأَشْهَدُ أَنَّ مُحَمَّدًا رَّسُولُ اللَّهِ

May all blessed verbal ibaadaat, physical ibaadaat and monetary ibaadaat be only for Allah تَبَارَكَوَتَعَانَ. May the special peace of Allah تَبَارَكَوَتَعَانَ descend upon you, O Nabi سَيَّالَنَّهُ عَلَيْهُوسَلَة choicest mercies and blessings (descend upon you). May peace descend upon us and upon all the pious servants of Allah تَبَارَكَوَتَعَانَ. I bear witness that there is no deity except Allah . تَبَارَكُوَتَعَانَ is the messenger of Allah .

- 4. When saying k, raise the index finger towards the qiblah and keep it raised till the end of the qa'dah. At the time of raising the index finger, keep your gaze on the index finger till the end of the Salaah.<sup>330</sup>
- 5. If you are performing a three or four rakaat salaah then after reciting the tashahhud in the first qa'dah, also recite salaat alan Nabi (durood). When reciting salaat alan Nabi (durood), recite till the blessed name of Rasulullah صل على (i.e.)

119

329 روضة الطالبين ٣٦٤/١ ٣٦٨-٣٦٤

<sup>330</sup> المجموع شرح المهذب ٣٠١/٣ ، مغني المحتاج ٤٢٢/١



عمد). Thereafter stand up for the third rakaat. Do not make dua after reciting salaat alan Nabi (durood).<sup>331</sup>

- 6. While standing up for the third rakaat, take support from the ground by placing both your hands on it. Similarly, you will take support when standing up for the fourth rakaat.<sup>332</sup>
- If it is the last qa'dah, then recite the tashahhud, Salawaat Ebrahimiyyah (Durood Ebrahim) and thereafter make dua.<sup>333</sup> The Salawaat Ebrahimiyyah (Durood Ebrahim) is as follows:<sup>334</sup>

ٱللَّهُمَّ صَلِّ عَلَى مُحَمَّدٍ وَعَلَى الِ مُحَمَّدٍ كَمَا صَلَّيْتَ عَلَى إِبْرَاهِيْمَ وَعَلَى الِ إِبْرَاهِيْمَ وَبَارِكْ عَلَى مُحَمَّدٍ وَعَلَى الِ مُحَمَّدٍ كَمَا بَارَكْتَ عَلَى إِبْرَاهِيْمَ وَعَلَى الِ إِبْرَاهِيْمَ فِن الْعَالَمِيْنَ إِنَّكَ حَمِيْدٌ حَمِيْدٌ

O Allah التَّبَارَكَوَوَتَعَانَ Shower Your special mercy on Sayyiduna Muhammad سَيَّانَنَّمْعَلَيْهُوَسَلَّمَ and on the family of Sayyiduna Muhammad سَيَّانَنَّمْعَلَيْهُوَسَلَّمَ S You have showered Your special mercy on Sayyiduna Ebrahim سَيَدِهِ السَّكَمْ and on the family of Sayyiduna Ebrahim مَالَيْهُ عَلَيْهُوالسَّكَمْ Muhammad عَلَيْهُوالسَّكَمْ Muhammad مَتَالَنَّهُ عَلَيْهُوالسَّكَمَ as You have showered your special blessing on Sayyiduna Ebrahim مَتَالَاهُ عَلَيْهُوالسَلَّمَ





Ebrahim عَيَيَوالسَارَة in all the worlds (i.e. among the people of all times). Surely You are praiseworthy and most high.

In the last qa'dah, one may recite the following dua which is reported in the Hadith:<sup>335</sup>

ٱللَّٰهُمَّ إِنِيْ ظَلَمْتُ نَفْسِيْ ظُلْمًا كَثِيرًا وَلَا يَغْفِرُ الذُّنُوْبَ إِلاَّ أَنْتَ فَاغْفِرْ لِيْ مَغْفِرَةً مِّنْ عِنْدِكَ وَارْحَمْنِيْ إِنَّكَ أَنْتَ الْغَفُوْرُ الرَّحِيْم

O Allah ابْبَارَكَوَتَعَانَ I have oppressed myself excessively (through committing sins), and You are the only one who can forgive sins, so forgive me with special forgiveness from Your side and show mercy to me, for indeed You alone are all forgiving and all merciful.

8. After completing your dua, make salaam by saying,

اَلسَّلَامُ عَلَيْكُمْ وَرَحْمَةُ اللهْ

while turning your head to the right side, and then again while turning your head to the left side.  $^{\rm 336}$ 

- 9. Do not lower or jerk your head while making salaam.
- Turn your face on both sides to the extent that the person behind will be able to see your cheek.<sup>337</sup>
- 11. After the salaam, recite أَسْتَغْفِرُ الله thrice.<sup>338</sup>

<sup>335</sup> صحيح البخاري، الرقم: ٨٣٤ 336 روضة الطالبين ۳۷۳/۱ 337 روضة الطاليين ٣٧٣/١





- 12. Engage in dua as this is a time for the acceptance of duas.  $^{\scriptscriptstyle 339}$
- Recite Tasbeeh Faatimi after every salaah.<sup>340</sup> Tasbeeh Faatimi is for one to recite 33 times Subhaanallah, 33 times Alhamdulillah, 33 times Allahu Akbar, and complete the hundred by reciting:

## لَا إِلٰهَ إِلَّا اللهُ وَحْدَهُ لَا شَرِبْكَ لَهُ لَهُ الْمُلْكُ وَلَهُ الْحَمْدُ وَهُوَ عَلَى كُلِّ شَيْءٍ قَدِيْر

There is no deity besides Allah بَبَارَكَوَتَعَانَ alone, who has no partner. To Him belongs the kingdom (of the entire universe), and only for Him belongs all praise and He alone has complete power over everything.



<sup>338</sup> مغني المحتاج ٢٦/١ ٤ - ٢٢ ، المنهاج القويم صـ ١٠٩ <sup>339</sup> المنهاج القويم صـ ١٠٩ ، مغني المحتاج ٢٦/١ ٤ – ٢٢ <sup>340</sup> مغني المحتاج ٢٦٦/١ ٤٢٢



# WOMEN'S SALAAH

Every aspect of the religion of Islam relating to women revolves around modesty and shame. It is in this regard that Islam commands women to remain within the confines of their homes, being totally concealed from the gazes of strange men, and not to leave their homes without a valid Shar'ee need.

الل الل المرب صل وسلِم دائما أبدا على حبيبك خير الحنق كلهم معجم الل

The manner in which a woman is commanded to perform her salaah — commencing from her attire for salaah to her postures during salaah — all clearly point towards the aspect of concealment.

Hence, let alone the various other ibaadaat of Deen, the salaah of a woman alone illustrates the great degree of modesty and shame a woman is required to display. Hence, she is commanded to adopt the very same degree of modesty and shame which she displays in her salaah in other departments of her Deeni and worldly life.





## CONCEALMENT

It is an undisputed fact that the physical composition of women is different to that of men. Shari'ah has taken this into consideration and thus ordained distinct rulings for men and women in many important aspects of Deen.

The underlying factor in the distinct rulings for women is that they have been commanded to do everything in a manner that is more concealing for them. This difference has also been considered in the various postures of salaah. A woman is commanded to carry out her postures in a way that is least revealing and most concealing.

Imaam Baihaqi رَجْمَةُأَلَنَّهُ has mentioned:

وجماع ما يفارق المرأة فيه الرجل من أحكام الصلاة راجع إلى الستر وهو أنحا مأمورة بكل ماكان أستر لها

All the various aspects in a woman's salaah that differ from a man's salaah (i.e. the manner of fulfilling the various postures of salaah) are all based on satr (concealment). A female is commanded to carry out every posture of her salaah in a manner that conceals her body shape and limbs the most.<sup>341</sup>

Sayyiduna Abdullah bin Umar رَضَوَلَيْنَكُ says that during the era of Sayyiduna Rasulullah مَسَأَلَنَةُ عَلَيْهُوسَتَأَمَرُ , when performing salaah, the







women were instructed to draw their limbs together as close as  $\mathsf{possible.}^{^{342}}$ 





## The Four Mazhabs

From the era of Sayyiduna Rasulullah مَتَأَلَنَّتُعَلَيْهُوَسَنَّرَ, the Sahaabah مَتَأَلَنَتُعَلَيْهُوَسَنَّرَ, the Taabi'een رَحَهُوْلَنَّهُ and the centuries that followed, women were commanded to perform salaah in a manner that varied from the salaah of men in certain aspects. The four mazhabs (viz. Hanafi, Maaliki, Shaafi'ee and Hambali mazhab) are all unanimous upon the fact that the salaah of women differs from the salaah of men in certain aspects.<sup>343</sup>



343 الفتاوى الهندية ٧٥/١ ، حاشية الدسوقي ٢٤٩/١ ، المجموع شرح المهذب ٣٤٦/٣ ، المغني لابن قدامة ٣٣٩/١






## The Desire of Sayyiduna Rasulullah مَتَأَلُّلَهُ عَلَيْدُوَسَتَلَمَ REGARDING WOMEN Performing Salaah in the Confines of THEIR HOMES

While it was the burning desire of Sayyiduna Rasulullah حَتَالَتَتُعَلَيْهُ وَسَنَرَ that the men of his Ummah perform their salaah with jamaat in the musjid, it was his heart's desire that the women of his Ummah perform their salaah within the confines of their homes.

Sayyiduna Rasulullah مَتَأَلَّتُعَلَيْهُ وَسَلَرُ encouraged women to perform their salaah within their homes and remain concealed from the eyes of men, to such an extent that he said, "The salaah of a woman in her bedroom is more rewarding than her salaah in the enclosed courtyard of her house, and her salaah in the innermost portion of the bedroom (a small room within the bedroom) is more rewarding than her salaah in her bedroom."<sup>344</sup>

Once, Sayyidatuna Ummu Humaid رَضَوَلَيْنَهُ عَنَهَا, the wife of Sayyiduna Abu Humaid As-Saa'idi رَضَوَلَيْنَهُ عَنَهُ, came to Sayyiduna Rasulullah مَتَأَلَّنَّهُ عَلَيَهُ وَسَتَلَة and said, "O Rasulullah صَتَأَلَّنَهُ عَلَيَهُ وَسَتَلَة salaah behind you." Sayyiduna Rasulullah صَتَأَلَّنَهُ عَلَيْهُ وَسَتَلَة am aware that you long and desire to perform salaah behind me.

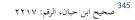






However, your salaah in your bedroom is more rewarding than your salaah in any other part of your home. The salaah in any other part of your home is more rewarding than the salaah in your enclosed courtyard. The salaah in your enclosed courtyard is more rewarding than the salaah in the musjid of your locality. The salaah in the musjid of your locality is more rewarding than your salaah in my Musjid (Musjid Nabawi)." Sayyidatuna Ummu Humaid مَوَالَيَكَ (in compliance and obedience with the mubaarak desire of Sayyiduna Rasulullah مَعَالَيَكَ ) instructed that a small place be reserved for her salaah in the innermost portion of her bedroom, and she would devotedly perform all her salaah at that place until the end of her life.<sup>345</sup>









## رَحْمَدُأَلَنَّهُ STATEMENT OF IMAAM SHAAFI'EE

Imaam Shaafi'ee زَحْمَدُٱللَّهُ has written in Ikhtilaaful Hadith:

We do not know of any of the respected wives of Sayyiduna Rasulullah سَرَالَسَنُّعَلَيْهُوَسَمَرَّ leaving their homes to attend the Jumuah Salaah or any other salaah in the musjid, even though the respected wives of Sayyiduna Rasulullah أَسَرَالَسَنُّعَلَيْهُوَسَمَرَ , on account of their special position and relationship with Sayyiduna Rasulullah أَسَرَالَسَتُعَلَيْهُوَسَمَرَ

There were many women who were close to Sayyiduna Rasulullah عَتَالَةُ مَتَالَقَةُ مَتَالَقُ مَعَالَيَةُ مَتَالَقُ مَعَالَقُ مَعَالَقُ مَعَالًا مَعَالًا مَعَالًا مَعَالًا مَعَالًا مُعَالًا مُعالِقًا مُعَالًا مُعالِقًا مُعالًا مُعالِقًا مُعالِقًا مُعالِقًا مُعالِقًا مُعالِقًا مُعالِقًا مُعالِق معالَم معالَقًا معالَقًا معالَقًا معالَقًا معالَي معالمًا معالمًا معالمًا معالِقًا معالِقًا معالمًا معالِقًا مع معالَم معالِقًا معا معالَم معالِقًا معالًا معالِقًا معالِ معالِقًا معالِقًا معالِ معالِع

<u>\129</u>



they were eager to acquire virtue and reward and they knew the avenues of earning reward better than other women, yet they did not go to the musjid for salaah.

I do not have knowledge of any of our pious predecessors instructing any one of their womenfolk to attend the Jumuah Salaah nor the congregational salaah, neither during the night nor during the day. If they knew that there was any virtue in the women leaving their homes and attending the congregational salaah, they would have definitely instructed them and permitted them to do so. Rather, it is related that Sayyiduna Rasulullah متراكلة عند وسترة said, "The salaah of a woman in her bedroom is better than her salaah in the communal room of her home, and her salaah in the communal room of her home is better than her salaah in the musjid."<sup>346</sup>







## Before Salaah

- 1. Particular care should be taken to dress appropriately for salaah. A woman should wear such clothing that will conceal her entire body and hair. It is disrespectful for her to wear tight-fitting clothing that reveals the shape of her body or to wear such thin, flimsy clothing through which the actual limbs can be seen. If the clothing is such that the limbs are visible through the clothing, the salaah will be invalid.<sup>347</sup>
- 2. Severe warnings have been sounded in the Hadith for those women who do not dress appropriately. Though the warning is general and does not specifically refer to dressing inappropriately during salaah, one would understand that when it is impermissible for a woman to dress in this manner out of salaah, then the impermissibility of her wearing such clothing when standing before Allah تَكَارُ وَتَعَالُ in salaah will be even greater. Apart from this, the Fuqahaa have written that the salaah of a woman who is not clad properly during salaah and whose body limbs are visible through her clothing will not be valid.<sup>348</sup>

131

34{ صحيح مسلم، الرقم: ٢١٢٨ ، عمدة السالك وعدة الناسك صـ ٤٢

<sup>347</sup> عمدة السالك وعدة الناسك صد ٤





- 3. Cover the entire body including the hair. Only the face and palms may be exposed. The feet should also be covered.<sup>349</sup>
- 4. Prepare well in advance for salaah before the time of salaah enters.<sup>350</sup>
- Apart from the physical preparation (wudhu, etc.), you should also prepare yourself mentally that you are going to present yourself in the court of your Rabb.<sup>351</sup>
- 6. Ensure that your body, clothes and the place on which the salaah is being performed are paak and clean.<sup>352</sup>



- <sup>349</sup> الأم للإمام الشافعي رحمه الله ١٠٩/١ ، مختصر المزني ١٠٩/٨
- 350 سورة النساء: ١٤٢ ، سورة الفتح: ٢٩ ، سورة النور: ٣٧ ، مغني المحتاج ٢٢/١ ٢٢٤
- 351 سورة النساء: ١٤٢ ، سورة الفتح: ٢٩ ، سورة النور: ٣٧ ، مغنى المحتاج ٢٢/١ –٢٢٤
  - 352 مغنى المحتاج ٤٣١/١ -٤٣٩





## QIYAAM

- 1. Face the qiblah.<sup>353</sup>
- 2. Keep the feet together or as close as possible. Ensure that the feet face towards the qiblah.<sup>354</sup>
- 3. Thereafter, make the intention of the salaah that you are performing and raise your hands until your thumbs are in line with the earlobes and the tips of your fingers are in line with the upper portion of your ears.<sup>355</sup>
- 4. When raising the hands to the ears, ensure that the palms are facing the qiblah and the fingers are slightly apart from each other.<sup>356</sup>
- 5. Commence the takbeer with raising your hands and end the takbeer with folding the hands.<sup>357</sup>
- 6. At the time of reciting the takbeeratul ihraam (takbeer-e-tahreemah), ensure that your gaze is towards the place of sajdah and your head is slightly lowered.<sup>358</sup>

<sup>353</sup> مغنى المحتاج ٣٤١/١ ، روضة الطالبين ٣١٨/١ <sup>354</sup> المجموع شرح المهذب ٣٤٦ ، ١٦٦/٣ <sup>355</sup> المجموع شرح المهذب ٣/ ١٨٢ ، ١٨٦ ، ٣٤٦ ، حاشية الشرواني على تحفة المحتاج ١٨/٢ ، مغني المحتاج ٣٥٣/١ ، روضة الطالبين TTA/1 <sup>356</sup> المجموع شرح المهذب ٣٣٨/١ ، ١٨٦ ، روضة الطالبين ٣٣٨/١ ، الغرر البهية <sup>356</sup> <sup>357</sup> المجموع شرح المهذب ١٨٥/٣ ، ١٨١ ، مغنى المحتاج ٣٦١/١ 358 مغنى المحتاج ٣٦١/١ ، ٢٢٢ ، المنهاج القويم صـ ٩٧ ، المجموع شرح المهذب ٣٨٩/٣ ) |133| (



- 7. Fold the the hands below the chest and above the navel. $^{359}$
- Grasp the wrist of the left hand with the right hand and place the fingers of the right hand on the forearm of the left hand.<sup>360</sup>
- 9. Fix the gaze on the place of sajdah during the standing posture.<sup>361</sup>
- 10. Once you have commenced your salaah, recite Dua-ul Istiftaah silently:<sup>362</sup>

وَجَّهْتُ وَجْهِيَ لِلَّذِيْ فَطَرَ السَّمَاوَاتِ وَالْأَرْضَ حَنِيْفًا مُسْلِمًا وَمَا أَنَا مِنَ الْمُشْرِكِيْنَ إِنَّ صَلَاتِيْ وَنُسُكِيْ وَمَحْيَايَ وَمَمَاتِيْ للهِ رَبِّ الْعَالِمِيْنَ لَا شَرِيْكَ لَهُ وَبِذلِكَ أُمِرْتُ وَأَنَا مِنَ الْمُسْلِمِيْنَ

I turn my face towards the One who created the heavens and the earth, while remaining on the right path without any deviation, in complete submission, and I am not of those who ascribe partners with Allah تَبَارَكُوَتَعَانَ. Indeed, my salaah, my rituals, my living and my dying are for Allah تَبَارَكُوَتَعَانَ, the Rabb of the worlds. He has no partner, and this is what I have been commanded with, and I am from those who submit (to Allah (تَبَارَكُوَتَعَانَ).

)|134|(



11. Recite Ta'awwudh. Ta'awwudh is to recite:

Ta'awwudh is to recite:

أَعُوْذُ بِاللهِ مِنَ الشَّيْطَانِ الرَّحِيْم

I seek protection in Allah تَبَارَكَوَتَعَانَ from the accursed Shaitaan. $^{363}$ 

12. Thereafter commence the qiraat of Surah Faatihah followed by a surah or any portion of the Quraan Majeed. Before commencing the recitation of surah faathihah, recite the tasmiyah as it is part of surah faatihah.<sup>364</sup>

Tasmiyah is to recite:

بِسْمِ اللهِ الرَّحْمٰنِ الرَّحِيْم

In the name of Allah تَبَارَكَوَتَعَالَ, the most kind, the most merciful.

**Note:** Women should not perform their salaah aloud. They should perform every salaah silently.<sup>365</sup>

- 13. Recite "aameen" after Surah Faatihah.<sup>366</sup>
- 14. Recite tasmiyah before the surah.<sup>367</sup>
  - 363 المجموع شرح المهذب ٣٤٨- ١٩٥ ، ١٩٧ ، روضة الطالبين ٣٤٨-٣٤٨

<sup>364</sup> المجموع شرح المهذب ١٩٨/٣ ، روضة الطالبين ٣٤٨/١ ، ٣٥٣–٣٥٣ ، مغني المحتاج ٣٨٠/١

<sup>365</sup> ولا فرق بين الرجال والنساء في عمل الصلاة إلا أن المرأة يستحب لها ... أن تخفض صوتما (المجموع شرح المهذب ٣٤٦/٣

<sup>366</sup> المجموع شرح المهذب ۲۳۰/۳

367 روضة الطالبين ٣٤٨-٣٤٧/١





**Note:** The tasmiyah will only be recited (after Surah Faatihah) if one is going to recite a surah. If one is not going to commence any surah then tasmiyah should not be recited.

15. If you are performing a three or four rakaat fardh salaah, then in the third and fourth rakaat you will only recite Surah Faatihah. You should not recite any surah after reciting Surah Faatihah.

**Note:** In the third and fourth rakaat of a fardh salaah, Surah Faatihah will be recited by the imaam, muqtadi and munfarid (the one performing salaah alone).

In all rakaats of sunnah and nafl salaahs, surah faatihah and a surah will be recited.<sup>368</sup>











# Ruku and I'tidaal

1. When you have completed the recitation of Surah Faatihah and the qiraat, pause for a moment and thereafter raise the hands (as explained in takbeeratul ihraam) while saying takbeer and proceed into ruku.<sup>369</sup>

**Note:** The takbeeraat intiqaaliyyah (takbeer which is recited when moving from one posture to another) should be commenced as soon as one begins moving to the next posture and should only be completed when one reaches that posture.<sup>370</sup>

- 2. Bend slightly to the extent that the fingers are able to touch the knees.<sup>371</sup>
- 3. Keep the fingers together.<sup>372</sup>

**Note:** One will not grasp the knees fully nor spread out the fingers. Similarly, the head and back will not be kept in a straight line (as done by men when making ruku).

4. Keep the arms close to the sides.<sup>373</sup>

<sup>369</sup> المجموع شرح المهذب ٢٥٢/٣ روضة الطالبين ٢٥٥/١-٣٥٦ <sup>371</sup> المجموع شرح المهذب ٣٤٦/٣ <sup>372</sup> المجموع شرح المهذب ٣٤٦/٣ <sup>373</sup> تحفة المحتاج ٢٢٢/ ، المجموع شرح المهذب ٣٤٦/٣ ، حاشية الشرواني على تحفة المحتاج ٨٦/٢





- 5. The ankles of both the feet should be kept together. If this is difficult, then they should be kept as close as possible.<sup>374</sup>
- 6. Fix the gaze on the place of sajdah in the posture of ruku.<sup>375</sup>
- Recite the following tasbeeh thrice or any odd number of times:<sup>376</sup>

سُبْحَانَ رَبِّيَ الْعَظِيْم

Glorified is my Rabb, the most great.

8. Stand up from ruku while saying the tasmee':<sup>377</sup>

سَمِعَ اللهُ لِمَنْ حَمِدَهْ

Allah تَبَارَكَوَتَعَانَ hears the one who praises Him.

- 9. Raise the hands (as explained in takbeer atul ihraam) and place them on the sides.  $^{\rm 378}$
- 10. Recite the tahmeed:<sup>379</sup>

رَبَّنَا لَكَ الْحَمْد

O our Rabb, for You alone is all praise.







11. Stand up erect with tumaaninah (the body should be completely at ease) before going into sajdah.<sup>380</sup>











# Sajdah

- 1. Say the takbeer and proceed into sajdah.<sup>381</sup>
- 2. Keep the hands on the knees while proceeding into sajdah.  $^{\scriptscriptstyle 382}$
- 3. First place the knees on the ground, then the palms, and lastly the forehead and the nose together.<sup>383</sup>
- 4. Keep the fingers closed, facing towards the qiblah.  $^{384}$
- Place the palms on the ground in such a way that the fingers are parallel to the ears and the bottom portions of the palms (the wrists) are in line with the shoulders.<sup>385</sup>
- 6. Draw the limbs of the body close together and press them firmly without allowing any gap in between.<sup>386</sup>
- Keep the stomach joined to both the thighs and the arms to the sides.<sup>387</sup>







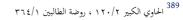
- Keep both the feet on the ground with the toes facing the qiblah. Keep a gap of one hand span between your feet in sajdah.<sup>See 314</sup>
- 9. Fix the gaze on the place of sajdah. $^{388}$
- 10. Recite the following tasbeeh thrice or any odd number of times:<sup>389</sup>

سُبْحَانَ رَبِّيَ الْأَعْلَى

Glorified is my Rabb, the most high.



<sup>388</sup> مغني المحتاج ۲۲/۱









# JALSAH

- 1. Say the takbeer and sit up in the position of jalsah.  $^{390}$
- 2. Keep the right foot erect with its toes pressing against the ground and facing towards the qiblah. Place the left foot flat whilst sitting on it.<sup>391</sup>
- 3. Sit in such a manner that both your thighs are joined together.<sup>392</sup>
- 4. Place the hands on the thighs with the fingers together and the fingertips at the edge of the knees.<sup>393</sup>
- 5. Fix the gaze on the place of sajdah whilst in jalsah.<sup>394</sup>
- 6. Remain in the position of jalsah with the body being completely at ease and calm before proceeding for the second sajdah.<sup>395</sup>
- 7. Recite the following dua in jalsah:<sup>396</sup>

ٱللَّهُمَّ اغْفِرْ لِيْ، وَارْحَمْنِيْ، وَعَافِنِيْ، وَاجْبُرْنِيْ، وارْفَعْنِيْ، وَاهْدِنِيْ، وَارْزُقْنِيْ

390 , وضة الطالبين ٣٦٥/١ <sup>391</sup> الجموع شرح المهذب ۲۹۸/۳ ، ۳٤۳ ، منهاج الطالبين صـ ۲۸ <sup>392</sup> المجموع شرح المهذب ۳٤٦/۳ <sup>393</sup> روضة الطالبين ١/٣٦٥ ، المجموع شرح المهذب ١٨٥/٣ 394 معنى المحتاج ٣٦١/١ ، ٣٦٢ ، المنهاج القويم صـ ٩٧ ، المجموع شرح المهذب ٣٨٩/٣ <sup>395</sup> , صنة الطالبين ٣٦٥/١ 396 المجموع شرح المهذب ٤٣٧/٣ 142





O Allah بَّبَارَكَوَتَعَانَ, forgive me, show mercy to me, keep me in ease, remove my weakness, raise me in rank, guide me and bless me with sustenance.

- 8. Say the takbeer and proceed into the second sajdah as normal.  $^{\rm 397}$
- 9. Rise up from the second sajdah into the sitting position for a few moments. This posture is called jalsatul istiraahah. It is sunnah to begin the takbeer when getting up from the sajdah and terminate it upon reaching the position of qiyaam.<sup>398</sup>



<sup>397</sup> المجموع شرح المهذب ۲۹۰/۳









# Second Rakaat

- 1. When rising from sajdah, first raise the forehead and nose, then the palms and lastly the knees.
- 2. While standing up for the second rakaat, take support from the ground by placing both your hands on it.<sup>399</sup>
- Perform the second rakaat as normal (with the exception of Dua-ul Istiftaah).<sup>400</sup>



<sup>&</sup>lt;sup>399</sup> الأم للإمام الشافعي رحمه الله ١٣٩/١ ، المجموع شرح المهذب ٢٩١/٣







# Qa'dah and Salaam

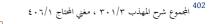
1. After the second sajdah of the second rakaat, sit in the position of tawarruk i.e. sit on the left buttock and bring the left foot out from beneath the shin of the right leg. Keep the right foot erect with the toes facing the qiblah.<sup>401</sup>

**Note:** Sitting in the position of tawarruk applies to a salaah that has one qa'dah i.e. a two rakaat salaah and the last qa'dah of a four rakaat salaah. As for the first qa'dah of a three or four rakaat salaah, one will sit in the position of iftiraash i.e one will keep the right foot erect with the toes facing the qiblah and one will sit on the left foot keeping it flat on the ground.

2. When sitting for tashahhud, close the three fingers of the right hand i.e the middle finger and the two fingers besides it. The shahaadah finger and the thumb will be left open but the thumb will be joined to the side of the shahaadah finger. As for the left hand, leave the fingers spread out on the edge of the thigh. The fingers will be left in the natural position and will not be joined together.<sup>402</sup>

145

401 منهاج الطالبين صد ٢٨ ، المجموع شرح المهذب ٣٤٣ ، ٣٤٣





## 8. Recite the tashahhud:<sup>403</sup>

ٱلتَّحِيَّاتُ الْمُبَارَكَاتُ الصَّلَوَاتُ الطَّيِّبَاتُ لِلَٰهِ السَّلَامُ عَلَيْكَ أَيُّهَا النَّبِيُّ وَرَحْمَةُ اللَّهِ وَبَرَكَاتُهُ سَلَامٌ عَلَيْنَا وَعَلَى عِبَادِ اللهِ الصَّالِحِيْنِ أَشْهَدُ أَنْ لَا إِلٰهَ إِلَّهَ إِلَّا اللَّهُ وَأَشْهَدُ أَنَّ مُحَمَّدًا رَّسُولُ اللَّهِ

May all blessed verbal ibaadaat, physical ibaadaat and monetary ibaadaat be only for Allah تَبَارَكَوَتَعَانَ. May the special peace of Allah مَرَالَةُ عَلَيْهُوَسَلَمَ descend upon you, O Nabi مَرَالَةُ عَلَيْهُوسَلَمَ choicest mercies and blessings (descend upon you). May peace descend upon us and upon all the pious servants of Allah تَبَارَكَوَتَعَانَ. I bear witness that there is no deity except Allah . تَبَارَكُوَتَعَانَ is the messenger of Allah .

- 4. When saying إلَّا الله, raise the index finger towards the qiblah and keep it raised till the end of the qa'dah. At the time of raising the index finger, keep your gaze on the index finger till the end of the Salaah.<sup>404</sup>
- 5. If you are performing a three or four rakaat salaah then after reciting the tashahhud in the first qa'dah, also recite salaat alan Nabi (durood). When reciting salaat alan Nabi (durood), recite till the blessed name of Rasulullah صل على (i.e.)

146

403 روضة الطالبين ٣٦٨-٣٦٤/١

404 المجموع شرح المهذب ٣٠١/٣ ، مغني المحتاج ٤٢٢/١





الحمد). Thereafter stand up for the third rakaat. Do not make dua after reciting salaat alan Nabi (durood). $^{405}$ 

- 6. While standing up for the third rakaat, take support from the ground by placing both your hands on it. Similarly, you will take support when standing up for the fourth rakaat.<sup>406</sup>
- If it is the last qa'dah, then recite the tashahhud, Salawaat Ebrahimiyyah (Durood Ebrahim) and thereafter make dua.<sup>407</sup> The Salawaat Ebrahimiyyah (Durood Ebrahim) is as follows:<sup>408</sup>

ٱللَّهُمَّ صَلِّ عَلَى مُحَمَّدٍ وَعَلَى الِ مُحَمَّدٍ كَمَا صَلَّيْتَ عَلَى إِبْرَاهِيْمَ وَعَلَى الِ إِبْرَاهِيْمَ وَبَارِكْ عَلَى مُحَمَّدٍ وَعَلَى الِ مُحَمَّدٍ كَمَا بَارَكْتَ عَلَى إِبْرَاهِيْمَ وَعَلَى الِ إِبْرَاهِيْمَ فِيْ الْعَالَمِيْنَ إِنَّكَ حَمِيْدٌ حَمِيْدٌ

O Allah اَبَّبَارَكَوَتَعَانَ Shower Your special mercy on Sayyiduna Muhammad سَيَّالَنَّهُ عَلَيْهُوسَنَّة and on the family of Sayyiduna Muhammad مَتَالَنَّهُ عَلَيْهُوسَنَّة as You have showered Your special mercy on Sayyiduna Ebrahim مَالَيُهِ اَلسَّكَمْ and on the family of Sayyiduna Ebrahim مَالَيْهُ عَلَيْهِوسَنَّة and on the family of Sayyiduna Muhammad مَتَالَنَّهُ عَلَيْهُوسَنَّة and on the family of Sayyiduna Muhammad مَتَالَنَّهُ عَلَيْهُوسَنَّة and on the family of Sayyiduna Muhammad مَتَالَنَّهُ عَلَيْهُوسَنَّة as You have showered your special blessing on Sayyiduna Ebrahim مَتَالَاً مَعْانَهُ مَالَكُوْ and on the family of Sayyiduna

405 روضة الطالبين ٣٦٨/١ -٣٦٩ ، مغنى المحتاج ٤٠٩/١ <sup>406</sup> الأم للإمام الشافعي رحمه الله ١٣٩/١ ، المجموع شرح المهذب ٣٠٧/٣ 407 المجموع شرح المهذب ٣١٠٥-٣١٠ ، ٣١٠٢-٣١٥ 408 السراج الوهاج على متن المنهاج صـ ٣٩





Ebrahim عَيَيَوالسَدَمَ in all the worlds (i.e. among the people of all times). Surely You are praiseworthy and most high.

One may recite the following dua which is reported in the Hadith:  $^{\!\!\!\!^{409}}$ 

ٱللَّهُمَّ إِنِيْ ظَلَمْتُ نَفْسِيْ ظُلْمًا كَثِيرًا وَلَا يَغْفِرُ الذُّنُوْبَ إِلاَّ أَنْتَ فَاغْفِرْ لِيْ مَغْفِرَةً مِّنْ عِنْدِكَ وَارْحَمْنِيْ إِنَّكَ أَنْتَ الْغَقُوْرُ الرَّحِيْم

O Allah اَبَّبَارَكَوَتَعَانَ I have oppressed myself excessively (through committing sins), and no one can forgive sins besides You, so forgive me with special forgiveness from Your side and show mercy upon me, for indeed You alone are all forgiving and all merciful.

8. After completing your dua, make salaam by saying,

ٱلسَّلَامُ عَلَيْكُمْ وَرَحْمَةُ اللهُ

while turning your head to the right side, and then again while turning your head to the left side. $^{410}$ 

- 9. Do not lower or jerk your head while making salaam.
- 10. Turn your face on both sides to the extent that the cheek can be seen from behind.<sup>411</sup>

148

11. After the salaam, recite أَسْتَغْفِرُ الله thrice. $^{412}$ 

409 صحيح البخاري، الرقم: ٨٣٤ 410 روضة الطالبين ٣٧٣/١ 411 , وضة الطاليين (٣٧٣/١



- 12. Engage in dua (as this is a time for the acceptance of duas).<sup>413</sup>
- 13. Recite Tasbeeh Faatimi after every salaah.<sup>414</sup> Tasbeeh Faatimi is for one to recite 33 times Subhaanallah, 33 times Alhamdulillah, 33 times Allahu Akbar, and complete the hundred by reciting:

لَا إِلٰهَ إِلَّا اللهُ وَحْدَهُ لَا شَرِيْكَ لَهُ لَهُ الْمُلْكُ وَلَهُ الْحَمْدُ وَهُوَ عَلَى كُلِّ شَيْءٍ قَدِيْر

There is no deity besides Allah بَبَارَكَوَتَعَانَ alone, who has no partner. To Him belongs the kingdom (of the entire universe), and only for Him belongs all praise and He alone has complete power over everything.



<sup>412</sup> اللنهاج القويم صد ١٠٩ ، مغني المحتاج ٤٢٦/١ -٤٢٧

<sup>413</sup> اللنهاج القويم صد ١٠٩ ، مغني المحتاج ٤٢٦/١

414 اللنهاج القويم صد ١٠٩ ، مغنى المحتاج ٤٢٦/١ –٤٢٧

